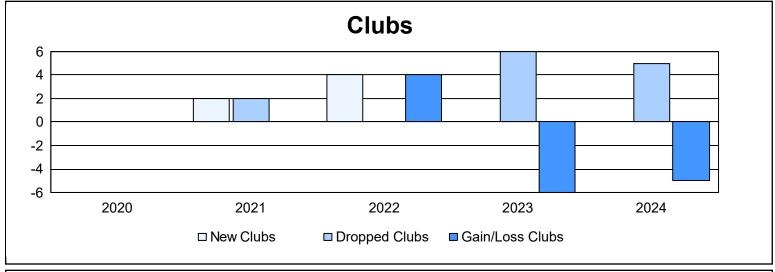
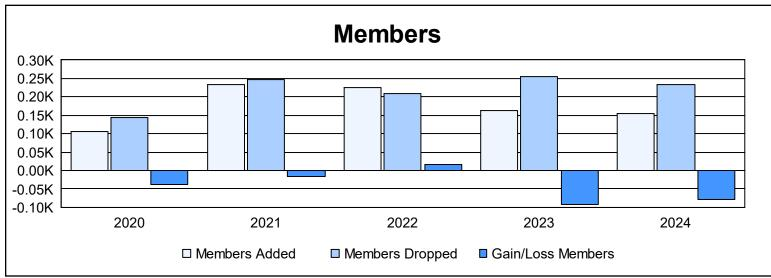
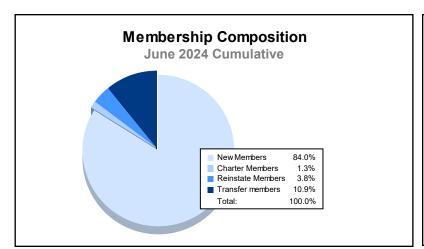
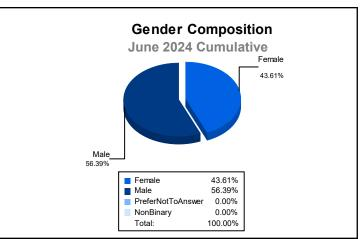
District 18 I As of June 2024 Cumulative

Year	New Clubs	Dropped Clubs	Gain/ Loss Clubs	New Members	Charter Members	Reinstate Members	Transfer Members	Total Member Added	Total Members Dropped	Gain/ Loss Members
2019-2020	0	0	0	97	0	3	5	105	144	-39
2020-2021	2	2	0	165	59	5	4	233	248	-15
2021-2022	4	0	4	126	89	3	7	225	210	15
2022-2023	0	6	-6	135	1	9	18	163	255	-92
2023-2024	0	5	-5	131	2	6	17	156	234	-78
Average	1	3	-1	131	30	5	10	176	218	-42









MBR0065 Page 2 of 2 10/10/2024 2:20:34PM