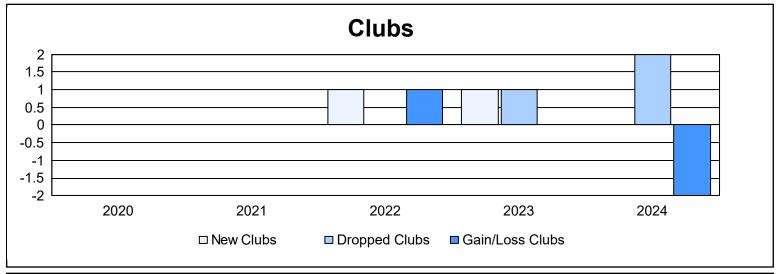
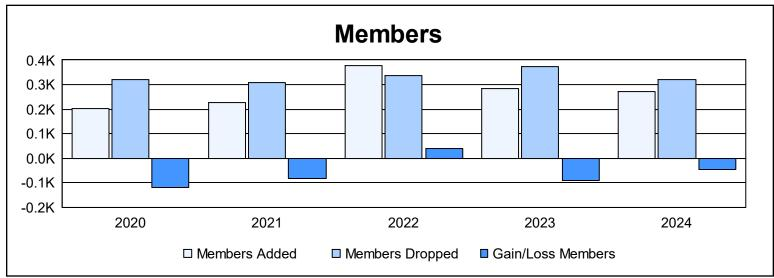
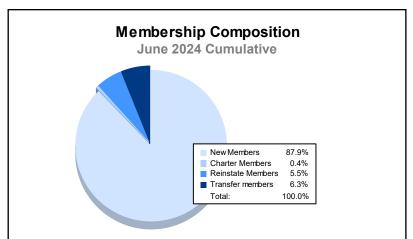
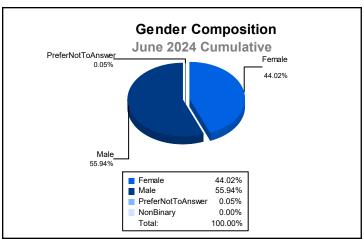
District 19 N As of June 2024 Cumulative

Year	New Clubs	Dropped Clubs	Gain/ Loss Clubs	New Members	Charter Members	Reinstate Members	Transfer Members	Total Member Added	Total Members Dropped	Gain/ Loss Members
2019-2020	0	0	0	164	3	12	24	203	322	-119
2020-2021	0	0	0	178	0	26	22	226	310	-84
2021-2022	1	0	1	305	25	11	36	377	336	41
2022-2023	1	1	0	227	20	11	24	282	372	-90
2023-2024	0	2	-2	239	1	15	17	272	319	-47
Average	0	1	0	223	10	15	25	272	332	-60









MBR0065 Page 2 of 2 10/10/2024 2:19:52PM