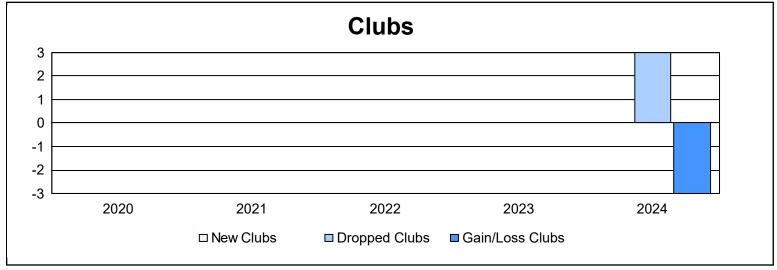
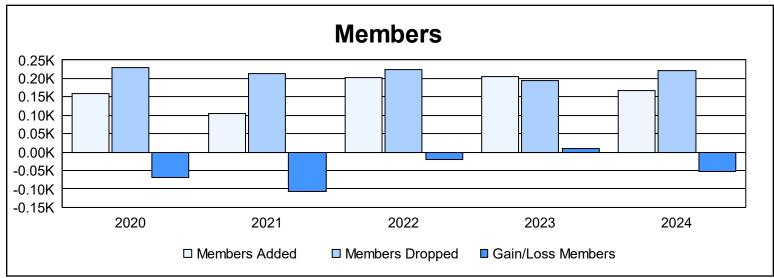
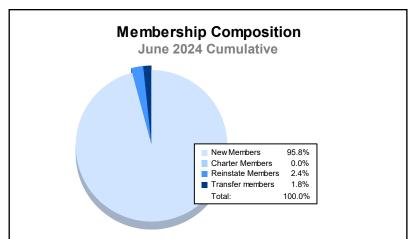
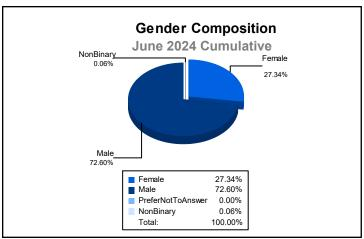
District 19 S As of June 2024 Cumulative

Year	New Clubs	Dropped Clubs	Gain/ Loss Clubs	New Members	Charter Members	Reinstate Members	Transfer Members	Total Member Added	Total Members Dropped	Gain/ Loss Members
2019-2020	0	0	0	136	1	12	11	160	230	-70
2020-2021	0	0	0	90	0	10	6	106	214	-108
2021-2022	0	0	0	143	1	37	22	203	224	-21
2022-2023	0	0	0	177	0	20	7	204	195	9
2023-2024	0	3	-3	161	0	4	3	168	222	-54
Average	0	1	-1	141	0	17	10	168	217	-49









MBR0065 Page 2 of 2 10/10/2024 2:19:55PM