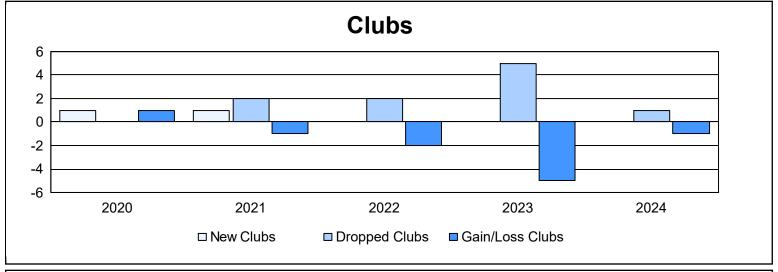
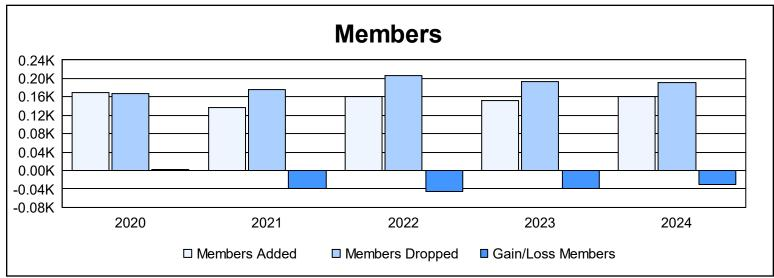
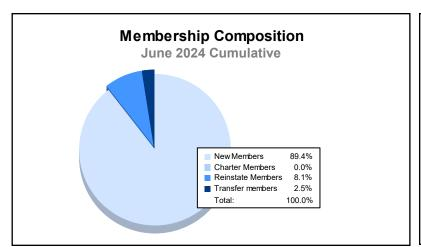
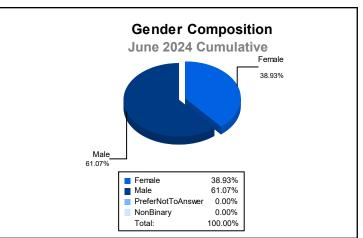
District 2 A3 As of June 2024 Cumulative

Year	New Clubs	Dropped Clubs	Gain/ Loss Clubs	New Members	Charter Members	Reinstate Members	Transfer Members	Total Member Added	Total Members Dropped	Gain/ Loss Members
2019-2020	1	0	1	118	31	5	16	170	168	2
2020-2021	1	2	-1	95	23	3	15	136	175	-39
2021-2022	0	2	-2	129	7	13	12	161	206	-45
2022-2023	0	5	-5	129	2	14	8	153	193	-40
2023-2024	0	1	-1	144	0	13	4	161	192	-31
Average	0	2	-2	123	13	10	11	156	187	-31









MBR0065 Page 2 of 2 10/10/2024 2:20:02PM