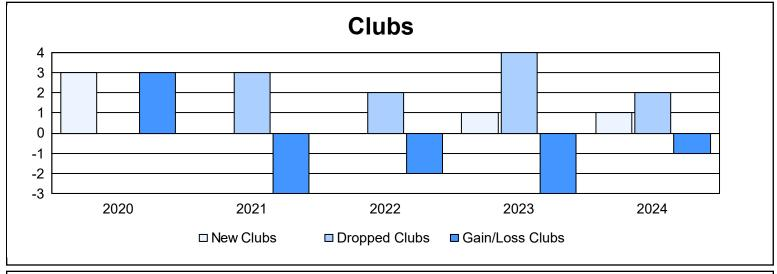
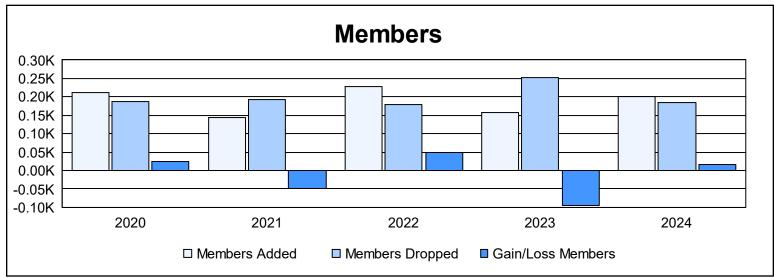
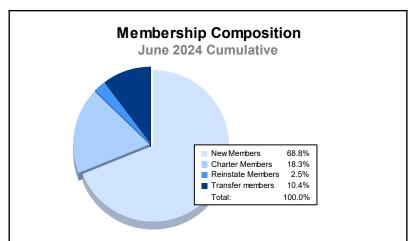
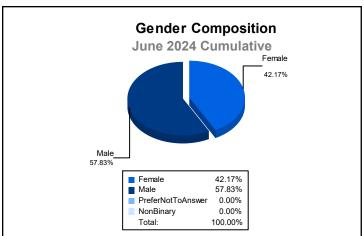
District 2 X2 As of June 2024 Cumulative

Year	New Clubs	Dropped Clubs	Gain/ Loss Clubs	New Members	Charter Members	Reinstate Members	Transfer Members	Total Member Added	Total Members Dropped	Gain/ Loss Members
2019-2020	3	0	3	96	107	5	5	213	188	25
2020-2021	0	3	-3	129	3	4	9	145	193	-48
2021-2022	0	2	-2	212	2	7	8	229	180	49
2022-2023	1	4	-3	127	24	6	1	158	252	-94
2023-2024	1	2	-1	139	37	5	21	202	185	17
Average	1	2	-1	141	35	5	9	189	200	-10









MBR0065 Page 2 of 2 10/10/2024 2:21:48PM