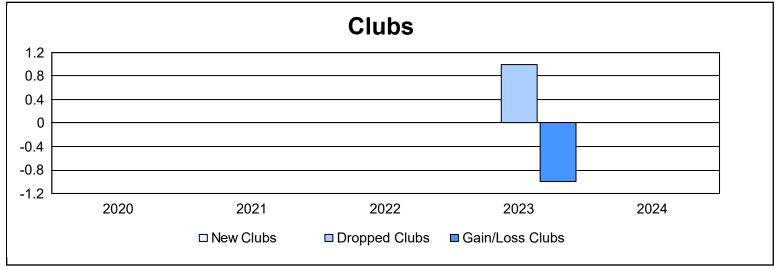
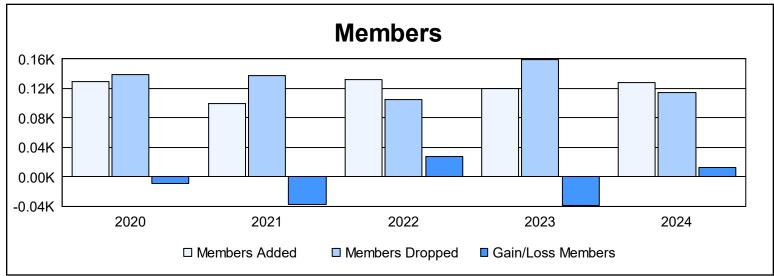
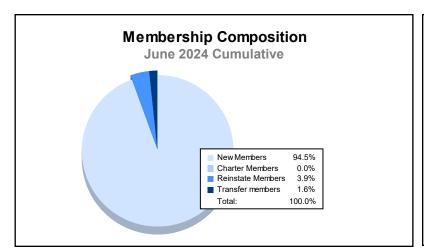
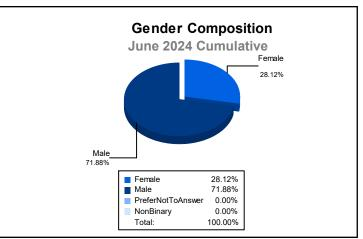
District 27 E2 As of June 2024 Cumulative

Year	New Clubs	Dropped Clubs	Gain/ Loss Clubs	New Members	Charter Members	Reinstate Members	Transfer Members	Total Member Added	Total Members Dropped	Gain/ Loss Members
2019-2020	0	0	0	118	0	4	8	130	139	-9
2020-2021	0	0	0	94	0	3	2	99	137	-38
2021-2022	0	0	0	128	0	2	2	132	105	27
2022-2023	0	1	-1	111	0	3	6	120	159	-39
2023-2024	0	0	0	121	0	5	2	128	115	13
Average	0	0	0	114	0	3	4	122	131	-9









MBR0065 Page 2 of 2 10/10/2024 2:20:15PM