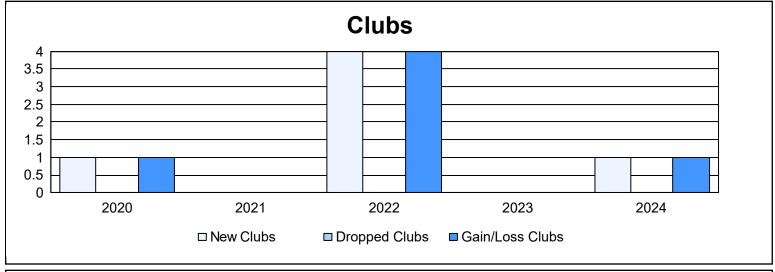
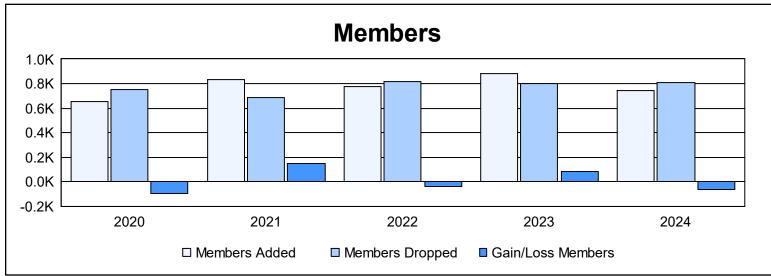
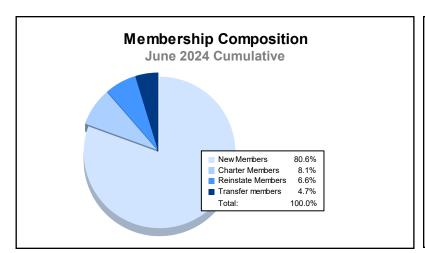
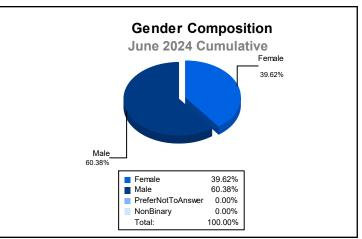
District 300A 2 As of June 2024 Cumulative

Year	New Clubs	Dropped Clubs	Gain/ Loss Clubs	New Members	Charter Members	Reinstate Members	Transfer Members	Total Member Added	Total Members Dropped	Gain/ Loss Members
2019-2020	1	0	1	545	37	65	8	655	753	-98
2020-2021	0	0	0	699	16	88	31	834	689	145
2021-2022	4	0	4	582	125	45	23	775	816	-41
2022-2023	0	0	0	731	10	106	38	885	800	85
2023-2024	1	0	1	599	60	49	35	743	807	-64
Average	1	0	1	631	50	71	27	778	773	5









MBR0065 Page 2 of 2 10/10/2024 2:20:23PM