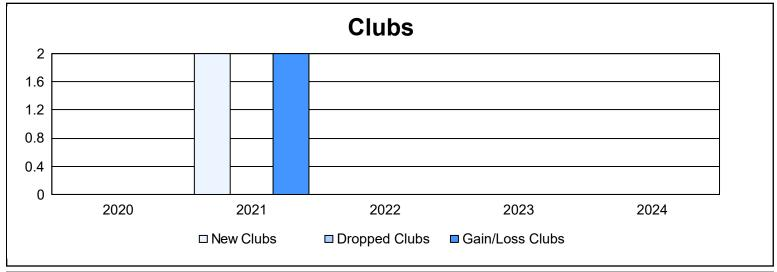
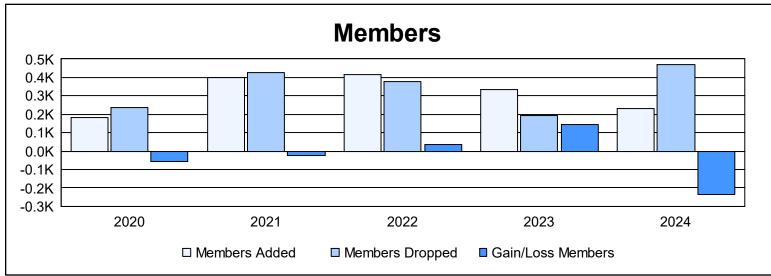
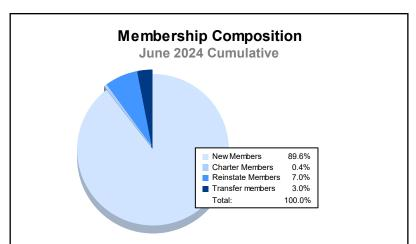
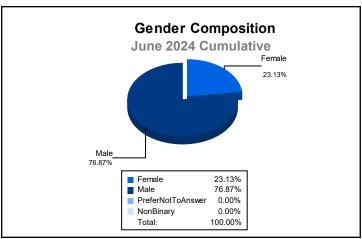
District 300B 1 As of June 2024 Cumulative

Year	New Clubs	Dropped Clubs	Gain/ Loss Clubs	New Members	Charter Members	Reinstate Members	Transfer Members	Total Member Added	Total Members Dropped	Gain/ Loss Members
2019-2020	0	0	0	160	0	18	4	182	236	-54
2020-2021	2	0	2	316	62	18	5	401	426	-25
2021-2022	0	0	0	332	9	63	10	414	376	38
2022-2023	0	0	0	291	1	32	11	335	192	143
2023-2024	0	0	0	206	1	16	7	230	468	-238
Average	0	0	0	261	15	29	7	312	340	-27









MBR0065 Page 2 of 2 10/10/2024 2:20:12PM