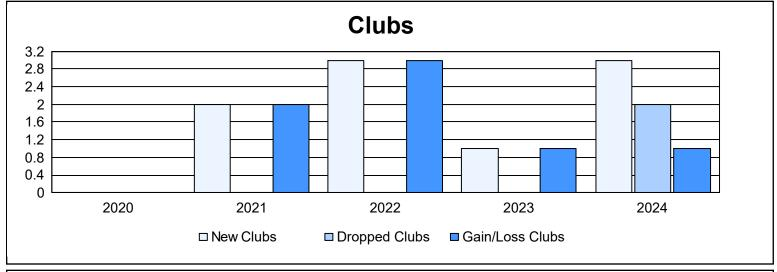
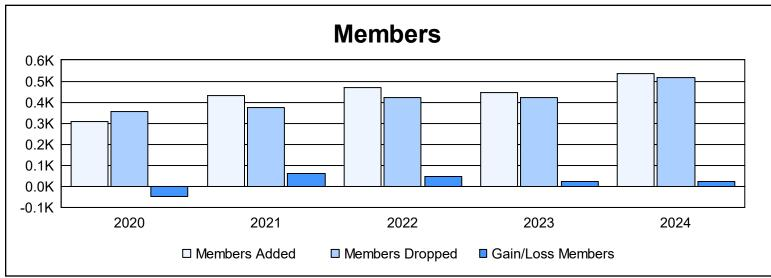
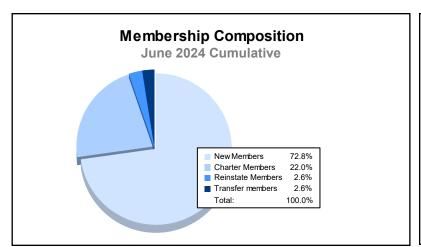
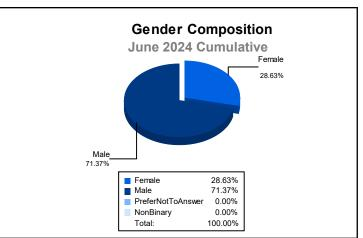
District 300B 2 As of June 2024 Cumulative

Year	New Clubs	Dropped Clubs	Gain/ Loss Clubs	New Members	Charter Members	Reinstate Members	Transfer Members	Total Member Added	Total Members Dropped	Gain/ Loss Members
2019-2020	0	0	0	279	1	24	2	306	353	-47
2020-2021	2	0	2	311	72	47	3	433	372	61
2021-2022	3	0	3	333	122	10	5	470	422	48
2022-2023	1	0	1	393	25	17	11	446	424	22
2023-2024	3	2	1	391	118	14	14	537	515	22
Average	2	0	1	341	68	22	7	438	417	21









MBR0065 Page 2 of 2 10/10/2024 2:20:11PM