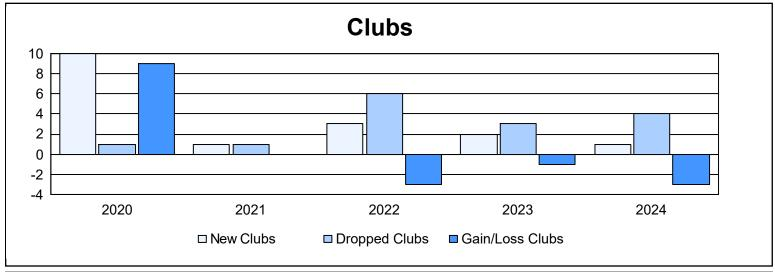
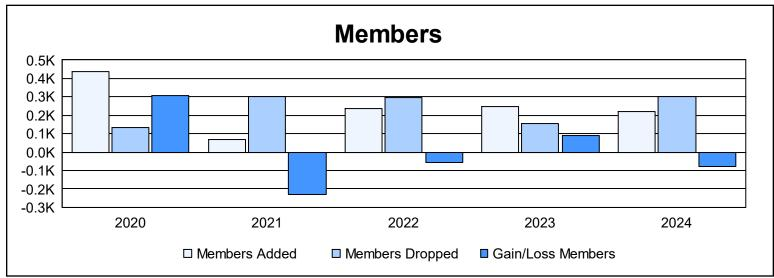
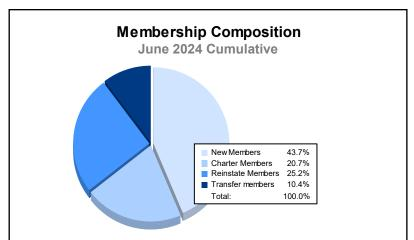
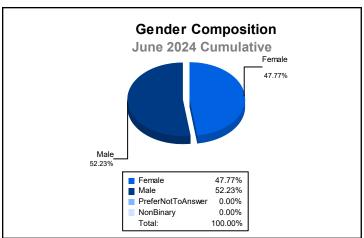
District 301A3 As of June 2024 Cumulative

Year	New Clubs	Dropped Clubs	Gain/ Loss Clubs	New Members	Charter Members	Reinstate Members	Transfer Members	Total Member Added	Total Members Dropped	Gain/ Loss Members
2019-2020	10	1	9	183	248	6	2	439	133	306
2020-2021	1	1	0	47	20	0	0	67	299	-232
2021-2022	3	6	-3	108	109	21	1	239	297	-58
2022-2023	2	3	-1	167	64	10	6	247	156	91
2023-2024	1	4	-3	97	46	56	23	222	303	-81
Average	3	3	0	120	97	19	6	243	238	5









MBR0065 Page 2 of 2 10/10/2024 2:20:30PM