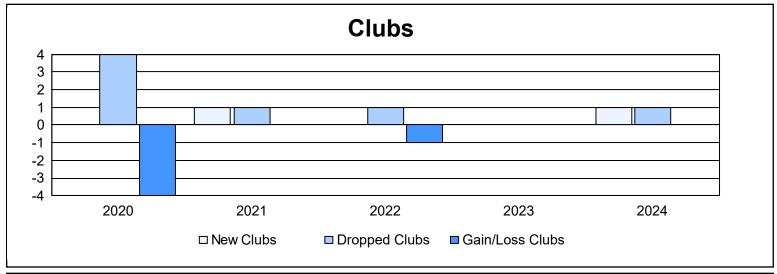
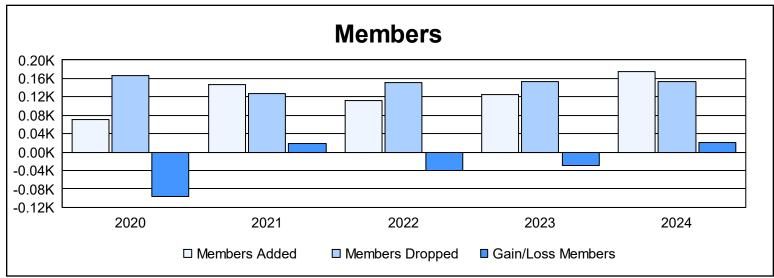
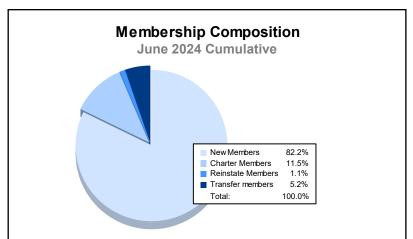
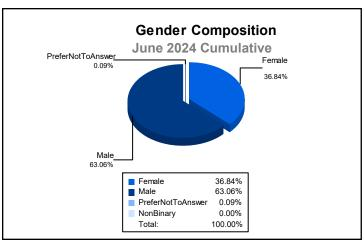
District 31 O As of June 2024 Cumulative

Year	New Clubs	Dropped Clubs	Gain/ Loss Clubs	New Members	Charter Members	Reinstate Members	Transfer Members	Total Member Added	Total Members Dropped	Gain/ Loss Members
2019-2020	0	4	-4	60	0	1	9	70	166	-96
2020-2021	1	1	0	104	30	4	8	146	128	18
2021-2022	0	1	-1	109	0	1	2	112	152	-40
2022-2023	0	0	0	116	1	0	7	124	154	-30
2023-2024	1	1	0	143	20	2	9	174	154	20
Average	0	1	-1	106	10	2	7	125	151	-26









MBR0065 Page 2 of 2 10/10/2024 2:20:27PM