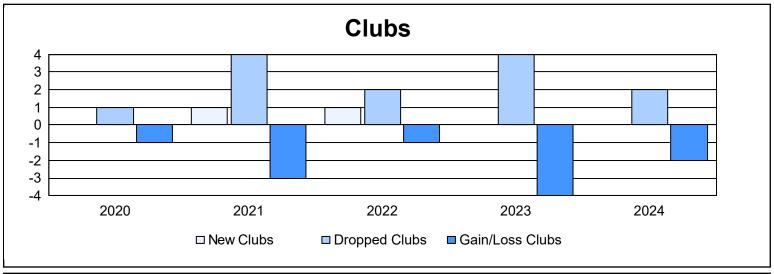
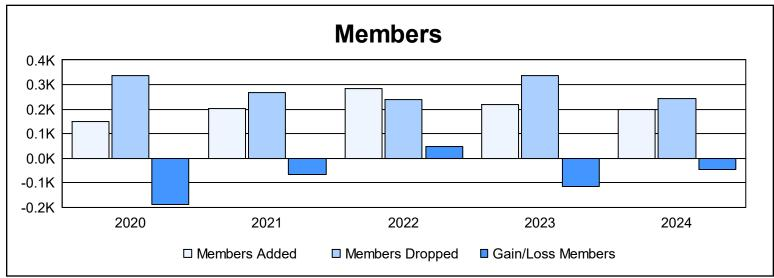
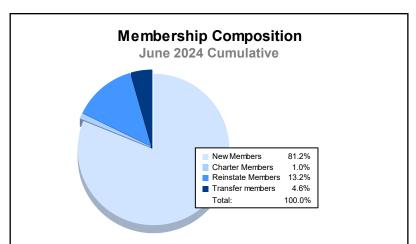
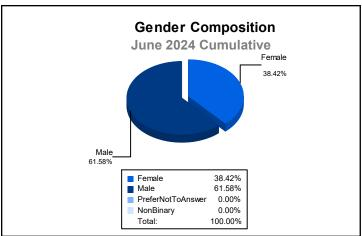
District 32 S As of June 2024 Cumulative

| Year | Clubs | Dropped Clubs | Gain/ Loss Clubs | New Members | Charter Members | Reinstate Members | Transfer Members | Total Member Added | Total Members Dropped | Gain/ Loss Members |
|-----------|-------|------------------|------------------------|----------------|--------------------|----------------------|---------------------|--------------------------|-----------------------------|--------------------------|
| 2019-2020 | 0 | 1 | -1 | 130 | 5 | 5 | 9 | 149 | 336 | -187 |
| 2020-2021 | 1 | 4 | -3 | 150 | 30 | 11 | 12 | 203 | 269 | -66 |
| 2021-2022 | 1 | 2 | -1 | 227 | 23 | 18 | 17 | 285 | 237 | 48 |
| 2022-2023 | 0 | 4 | -4 | 202 | 4 | 4 | 9 | 219 | 335 | -116 |
| 2023-2024 | 0 | 2 | -2 | 160 | 2 | 26 | 9 | 197 | 243 | -46 |
| Average | 0 | 3 | -2 | 174 | 13 | 13 | 11 | 211 | 284 | -73 |









MBR0065 Page 2 of 2 10/10/2024 2:21:08PM