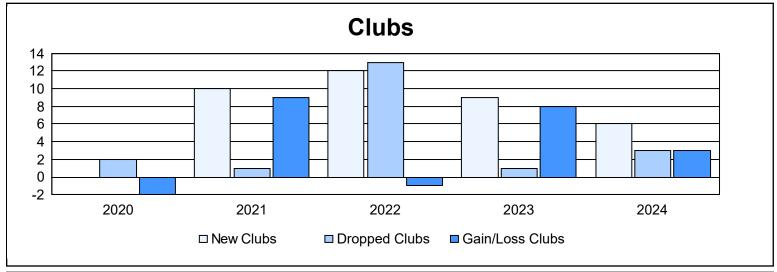
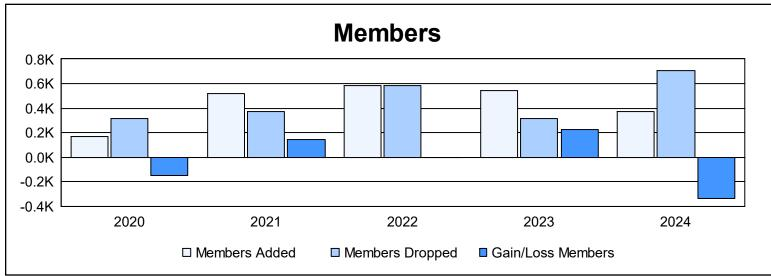
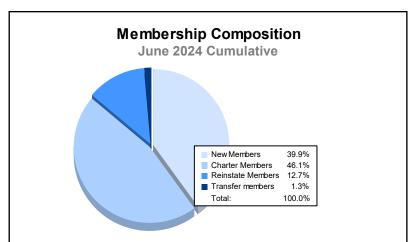
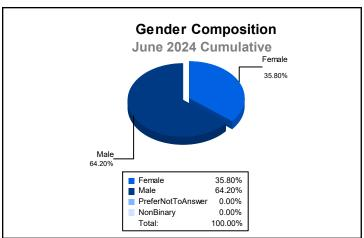
District 321B2 As of June 2024 Cumulative

Year	New Clubs	Dropped Clubs	Gain/ Loss Clubs	New Members	Charter Members	Reinstate Members	Transfer Members	Total Member Added	Total Members Dropped	Gain/ Loss Members
2019-2020	0	2	-2	117	32	15	2	166	319	-153
2020-2021	10	1	9	120	313	72	15	520	373	147
2021-2022	12	13	-1	288	277	12	7	584	585	-1
2022-2023	9	1	8	238	277	11	15	541	312	229
2023-2024	6	3	3	148	171	47	5	371	710	-339
Average	7	4	3	182	214	31	9	436	460	-23









MBR0065 Page 2 of 2 10/10/2024 2:19:48PM