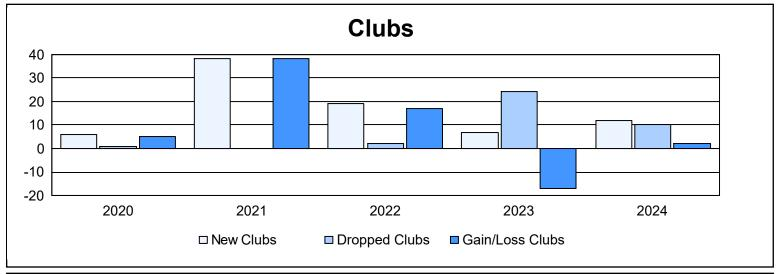
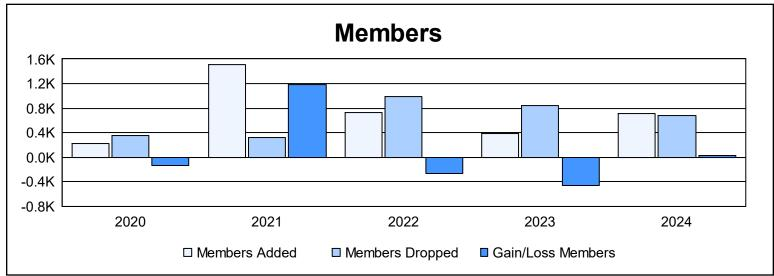
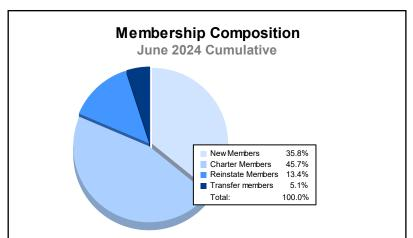
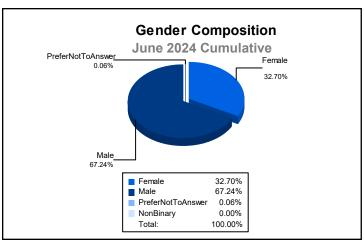
District 325 S As of June 2024 Cumulative

Year	New Clubs	Dropped Clubs	Gain/ Loss Clubs	New Members	Charter Members	Reinstate Members	Transfer Members	Total Member Added	Total Members Dropped	Gain/ Loss Members
2019-2020	6	1	5	79	142	9	1	231	360	-129
2020-2021	38	0	38	605	899	5	2	1,511	327	1,184
2021-2022	19	2	17	296	419	14	4	733	993	-260
2022-2023	7	24	-17	150	165	61	7	383	842	-459
2023-2024	12	10	2	253	323	95	36	707	682	25
Average	16	7	9	277	390	37	10	713	641	72









MBR0065 Page 2 of 2 10/10/2024 2:20:02PM