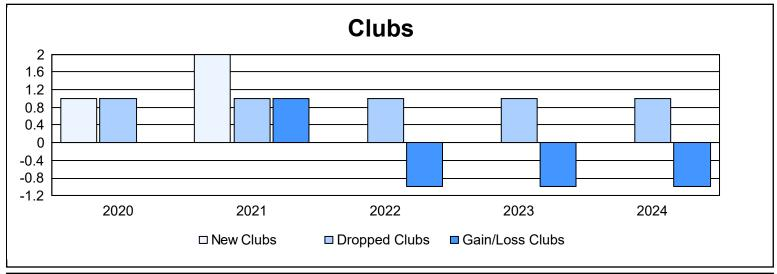
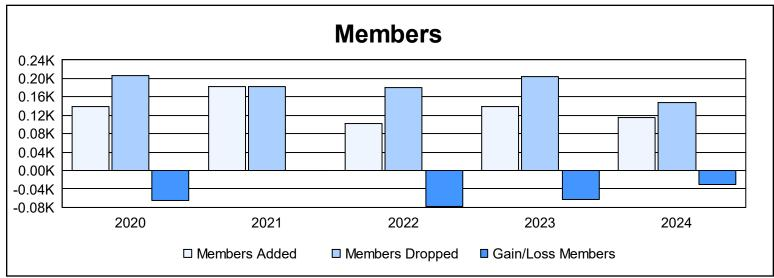
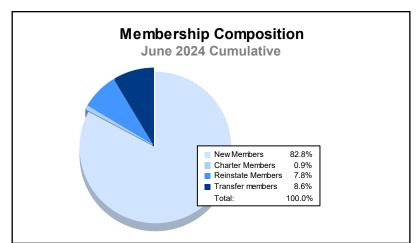
District 33 S

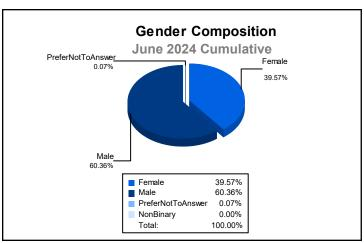
As of June 2024 Cumulative

Year	New Clubs	Dropped Clubs	Gain/ Loss Clubs	New Members	Charter Members	Reinstate Members	Transfer Members	Total Member Added	Total Members Dropped	Gain/ Loss Members
2019-2020	1	1	0	103	27	2	8	140	206	-66
2020-2021	2	1	1	102	56	15	10	183	182	1
2021-2022	0	1	-1	94	1	3	4	102	181	-79
2022-2023	0	1	-1	107	2	8	23	140	203	-63
2023-2024	0	1	-1	96	1	9	10	116	147	-31
Average	1	1	0	100	17	7	11	136	184	-48









MBR0065 Page 2 of 2 10/10/2024 2:19:49PM