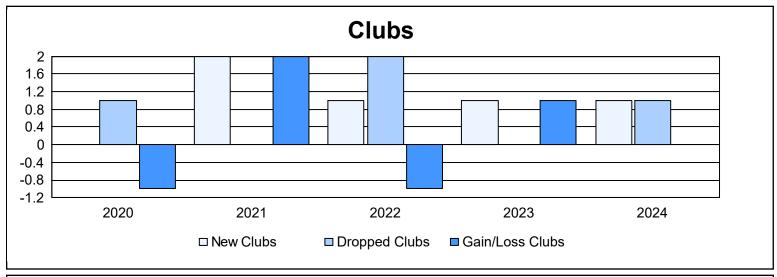
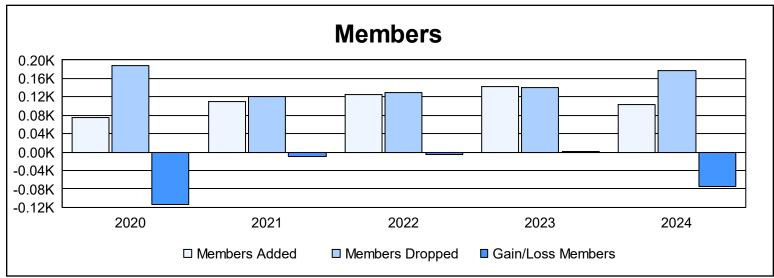
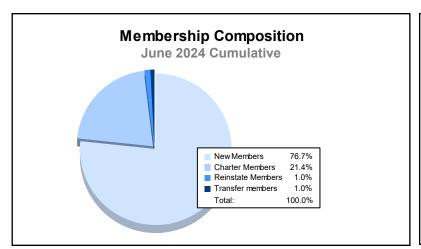
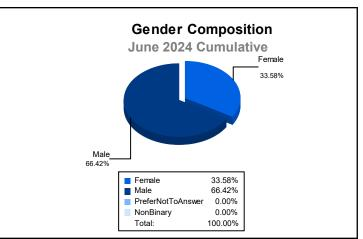
District 333 B As of June 2024 Cumulative

Year	New Clubs	Dropped Clubs	Gain/ Loss Clubs	New Members	Charter Members	Reinstate Members	Transfer Members	Total Member Added	Total Members Dropped	Gain/ Loss Members
2019-2020	0	1	-1	65	0	9	1	75	189	-114
2020-2021	2	0	2	53	55	0	2	110	120	-10
2021-2022	1	2	-1	89	31	0	4	124	129	-5
2022-2023	1	0	1	96	46	1	0	143	141	2
2023-2024	1	1	0	79	22	1	1	103	178	-75
Average	1	1	0	76	31	2	2	111	151	-40









MBR0065 Page 2 of 2 10/10/2024 2:20:29PM