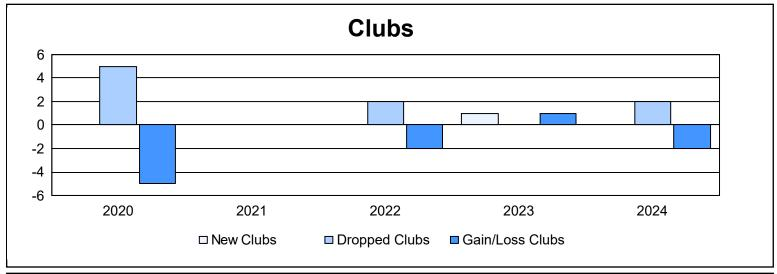
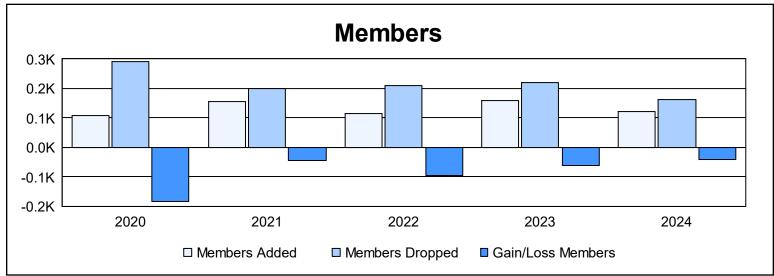
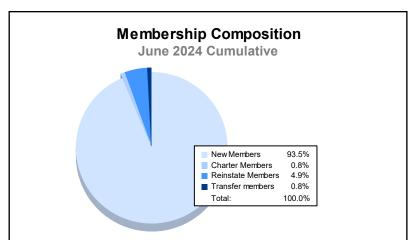
District 333 D

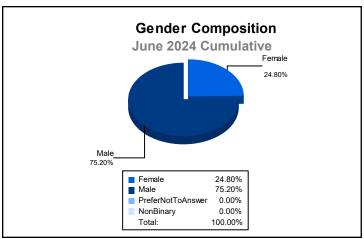
As of June 2024 Cumulative

Year	New Clubs	Dropped Clubs	Gain/ Loss Clubs	New Members	Charter Members	Reinstate Members	Transfer Members	Total Member Added	Total Members Dropped	Gain/ Loss Members
2019-2020	0	5	-5	106	0	0	3	109	292	-183
2020-2021	0	0	0	145	0	6	5	156	201	-45
2021-2022	0	2	-2	103	7	1	4	115	209	-94
2022-2023	1	0	1	111	29	1	18	159	219	-60
2023-2024	0	2	-2	115	1	6	1	123	163	-40
Average	0	2	-2	116	7	3	6	132	217	-84









MBR0065 Page 2 of 2 10/10/2024 2:20:09PM