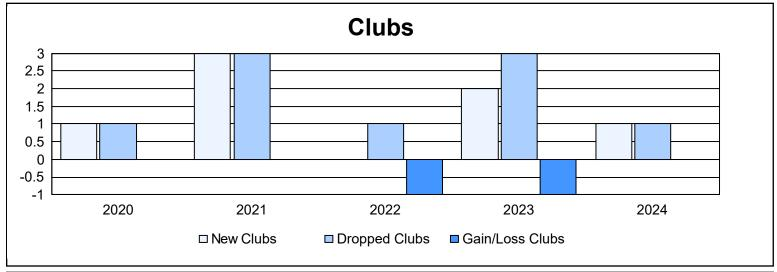
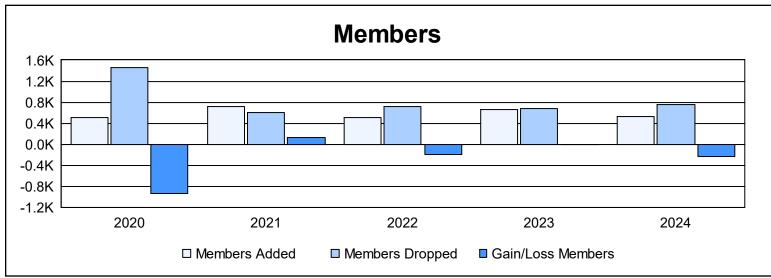
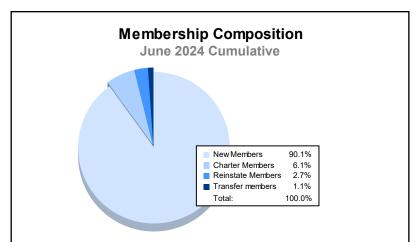
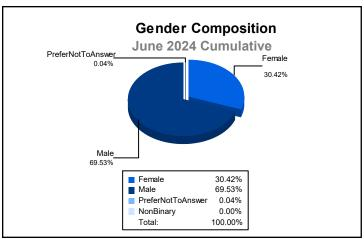
District 355 D As of June 2024 Cumulative

Year	New Clubs	Dropped Clubs	Gain/ Loss Clubs	New Members	Charter Members	Reinstate Members	Transfer Members	Total Member Added	Total Members Dropped	Gain/ Loss Members
2019-2020	1	1	0	441	32	28	7	508	1,453	-945
2020-2021	3	3	0	587	115	14	7	723	600	123
2021-2022	0	1	-1	473	7	11	22	513	714	-201
2022-2023	2	3	-1	566	61	19	16	662	669	-7
2023-2024	1	1	0	474	32	14	6	526	760	-234
Average	1	2	0	508	49	17	12	586	839	-253









MBR0065 Page 2 of 2 10/10/2024 2:20:26PM