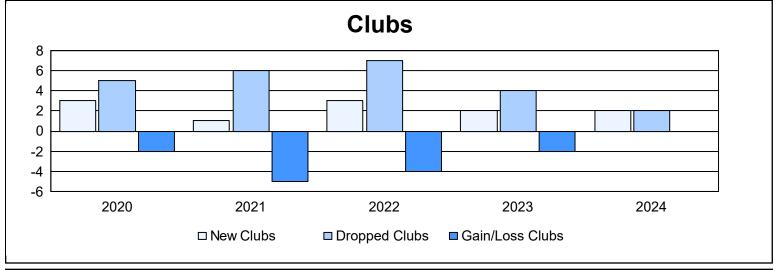
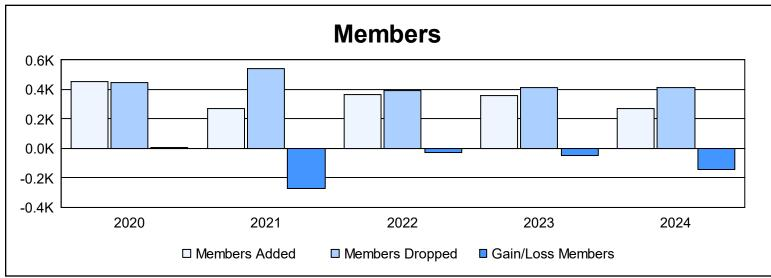
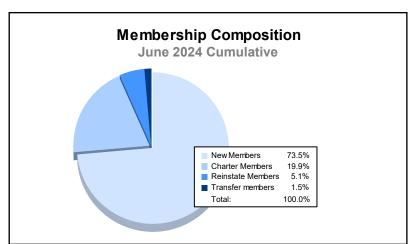
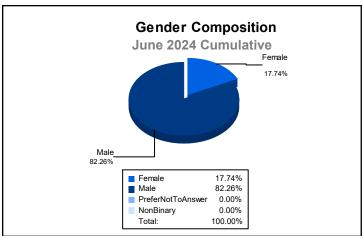
District 356 B As of June 2024 Cumulative

Year	New Clubs	Dropped Clubs	Gain/ Loss Clubs	New Members	Charter Members	Reinstate Members	Transfer Members	Total Member Added	Total Members Dropped	Gain/ Loss Members
2019-2020	3	5	-2	322	98	25	6	451	447	4
2020-2021	1	6	-5	238	22	8	4	272	544	-272
2021-2022	3	7	-4	273	83	9	3	368	394	-26
2022-2023	2	4	-2	269	69	19	5	362	412	-50
2023-2024	2	2	0	200	54	14	4	272	416	-144
Average	2	5	-3	260	65	15	4	345	443	-98









MBR0065 Page 2 of 2 10/10/2024 2:20:44PM