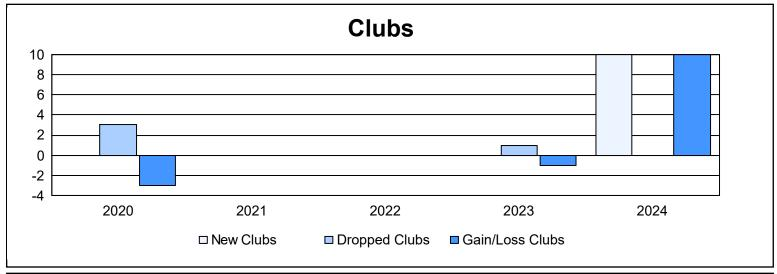
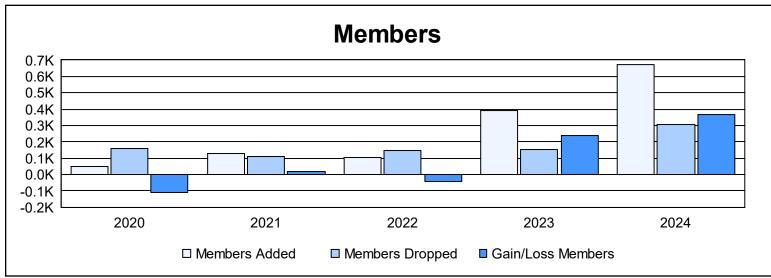
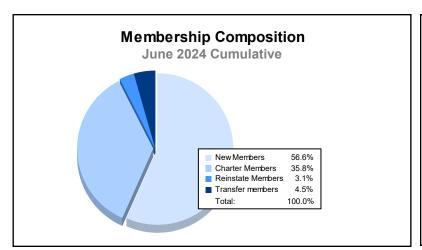
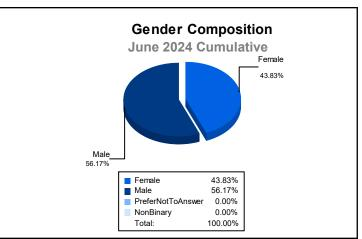
District 392 As of June 2024 Cumulative

Year	New Clubs	Dropped Clubs	Gain/ Loss Clubs	New Members	Charter Members	Reinstate Members	Transfer Members	Total Member Added	Total Members Dropped	Gain/ Loss Members
2019-2020	0	3	-3	0	37	7	3	47	157	-110
2020-2021	0	0	0	114	8	0	9	131	113	18
2021-2022	0	0	0	96	4	0	6	106	147	-41
2022-2023	0	1	-1	368	7	0	17	392	151	241
2023-2024	10	0	10	380	240	21	30	671	306	365
Average	2	1	1	192	59	6	13	269	175	95









MBR0065 Page 2 of 2 10/10/2024 2:20:21PM