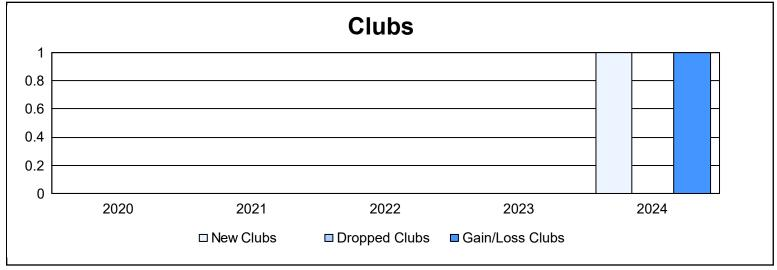
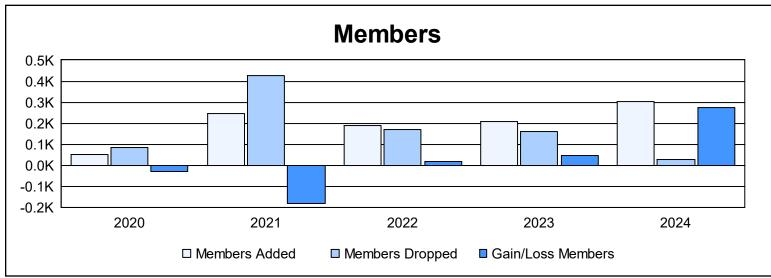
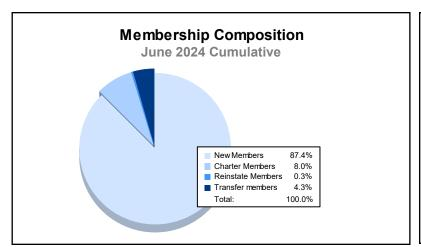
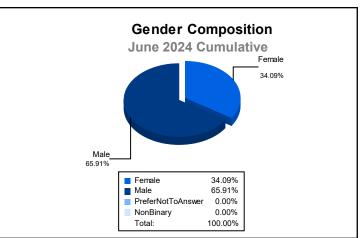
District 394 As of June 2024 Cumulative

Year	New Clubs	Dropped Clubs	Gain/ Loss Clubs	New Members	Charter Members	Reinstate Members	Transfer Members	Total Member Added	Total Members Dropped	Gain/ Loss Members
2019-2020	0	0	0	10	23	8	12	53	83	-30
2020-2021	0	0	0	187	17	8	33	245	428	-183
2021-2022	0	0	0	150	7	16	17	190	171	19
2022-2023	0	0	0	177	6	10	14	207	160	47
2023-2024	1	0	1	263	24	1	13	301	28	273
Average	0	0	0	157	15	9	18	199	174	25









MBR0065 Page 2 of 2 10/10/2024 2:21:21PM