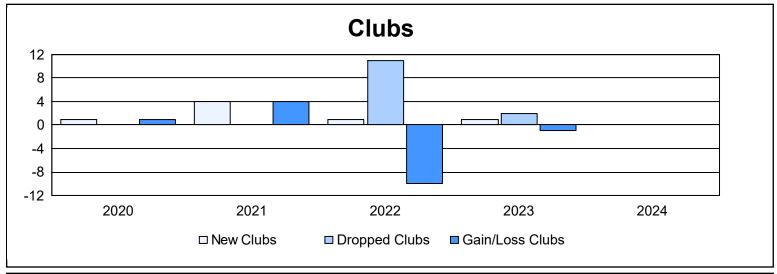
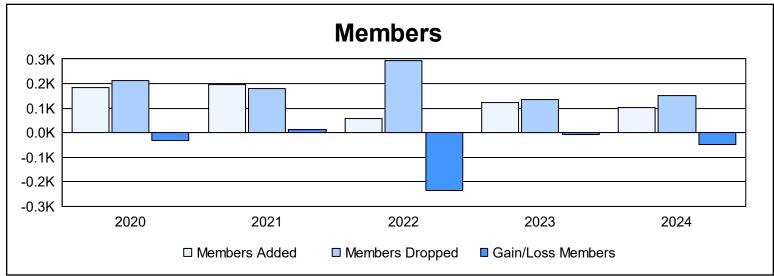
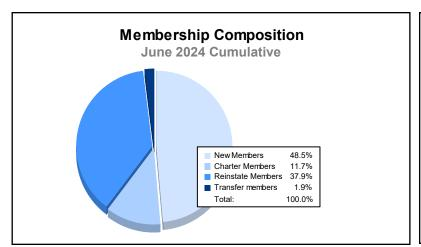
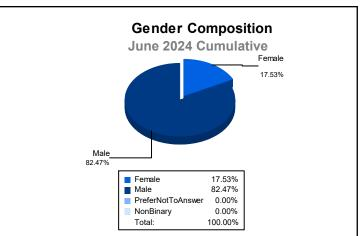
District 409 As of June 2024 Cumulative

Year	New Clubs	Dropped Clubs	Gain/ Loss Clubs	New Members	Charter Members	Reinstate Members	Transfer Members	Total Member Added	Total Members Dropped	Gain/ Loss Members
2019-2020	1	0	1	36	76	71	0	183	213	-30
2020-2021	4	0	4	99	82	7	6	194	180	14
2021-2022	1	11	-10	33	22	0	1	56	292	-236
2022-2023	1	2	-1	59	42	20	3	124	133	-9
2023-2024	0	0	0	50	12	39	2	103	152	-49
Average	1	3	-1	55	47	27	2	132	194	-62









MBR0065 Page 2 of 2 10/10/2024 2:21:26PM