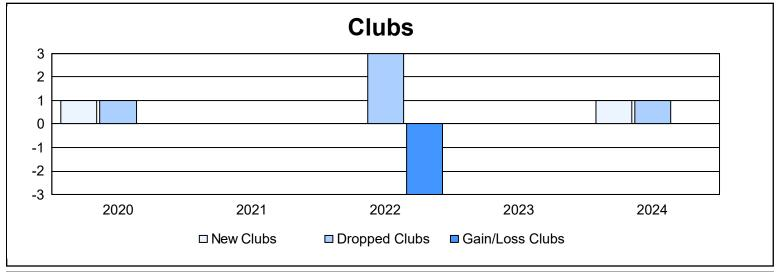
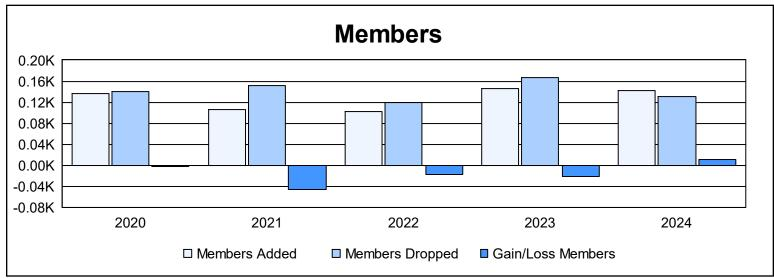
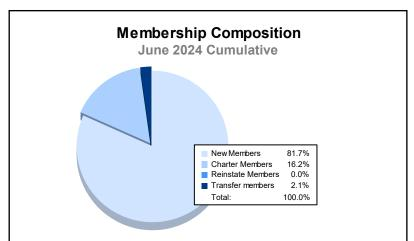
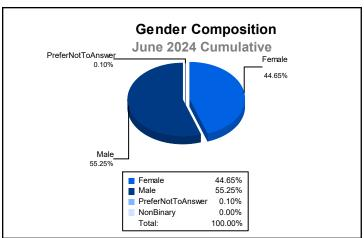
District 44 N As of June 2024 Cumulative

Year	New Clubs	Dropped Clubs	Gain/ Loss Clubs	New Members	Charter Members	Reinstate Members	Transfer Members	Total Member Added	Total Members Dropped	Gain/ Loss Members
2019-2020	1	1	0	111	22	1	3	137	140	-3
2020-2021	0	0	0	98	1	5	2	106	152	-46
2021-2022	0	3	-3	92	0	1	10	103	120	-17
2022-2023	0	0	0	120	1	12	12	145	166	-21
2023-2024	1	1	0	116	23	0	3	142	131	11
Average	0	1	-1	107	9	4	6	127	142	-15









MBR0065 Page 2 of 2 10/10/2024 2:19:28PM