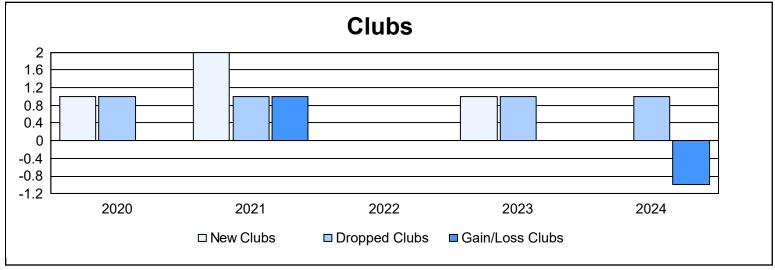
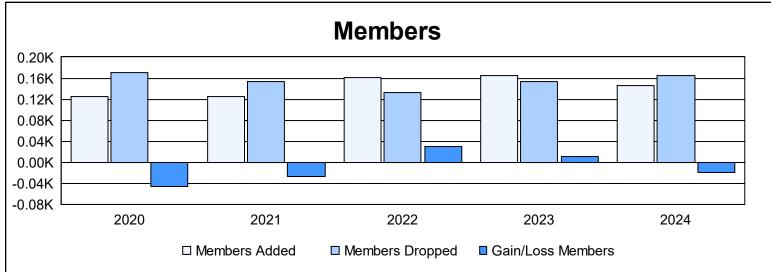
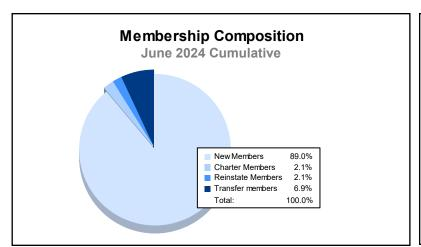
District 5M 1 As of June 2024 Cumulative

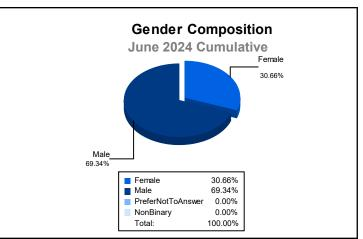
Year	New Clubs	Dropped Clubs	Gain/ Loss Clubs	New Members	Charter Members	Reinstate Members	Transfer Members	Total Member Added	Total Members Dropped	Gain/ Loss Members
2019-2020	1	1	0	94	23	3	4	124	170	-46
2020-2021	2	1	1	67	46	6	6	125	153	-28
2021-2022	0	0	0	152	0	3	6	161	132	29
2022-2023	1	1	0	113	34	2	16	165	154	11
2023-2024	0	1	-1	129	3	3	10	145	164	-19
Average	1	1	0	111	21	3	8	144	155	-11





MBR0065 Page 1 of 2 10/10/2024 2:20:07PM





MBR0065 Page 2 of 2 10/10/2024 2:20:07PM