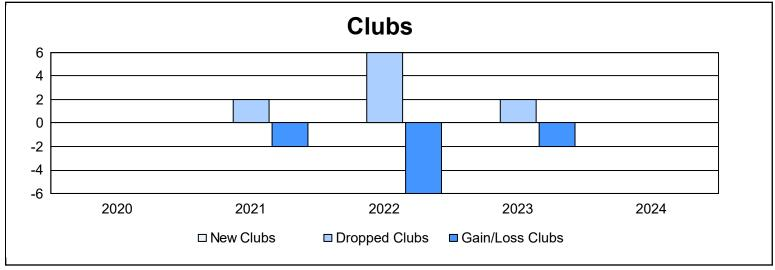
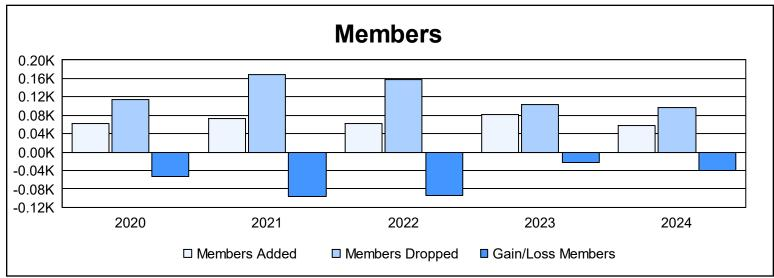
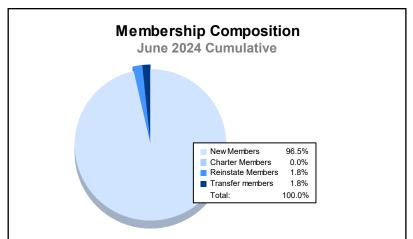
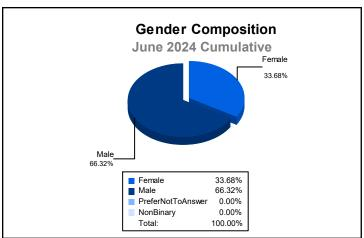
District 9 SE As of June 2024 Cumulative

Year	New Clubs	Dropped Clubs	Gain/ Loss Clubs	New Members	Charter Members	Reinstate Members	Transfer Members	Total Member Added	Total Members Dropped	Gain/ Loss Members
2019-2020	0	0	0	54	1	2	5	62	114	-52
2020-2021	0	2	-2	69	0	4	0	73	169	-96
2021-2022	0	6	-6	57	0	5	1	63	158	-95
2022-2023	0	2	-2	69	0	2	11	82	104	-22
2023-2024	0	0	0	55	0	1	1	57	97	-40
Average	0	2	-2	61	0	3	4	67	128	-61









MBR0065 Page 2 of 2 10/10/2024 2:20:03PM