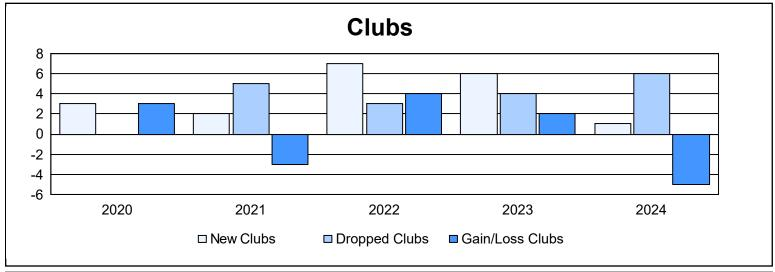
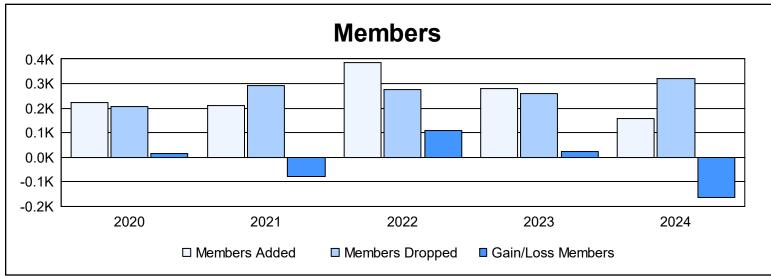
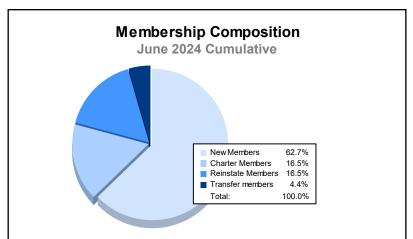
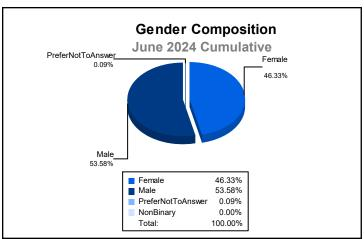
District B 2 As of June 2024 Cumulative

Year	New Clubs	Dropped Clubs	Gain/ Loss Clubs	New Members	Charter Members	Reinstate Members	Transfer Members	Total Member Added	Total Members Dropped	Gain/ Loss Members
2019-2020	3	0	3	122	87	9	5	223	207	16
2020-2021	2	5	-3	152	44	10	6	212	290	-78
2021-2022	7	3	4	195	171	6	12	384	277	107
2022-2023	6	4	2	93	155	18	14	280	258	22
2023-2024	1	6	-5	99	26	26	7	158	322	-164
Average	4	4	0	132	97	14	9	251	271	-19









MBR0065 Page 2 of 2 10/10/2024 2:22:03PM