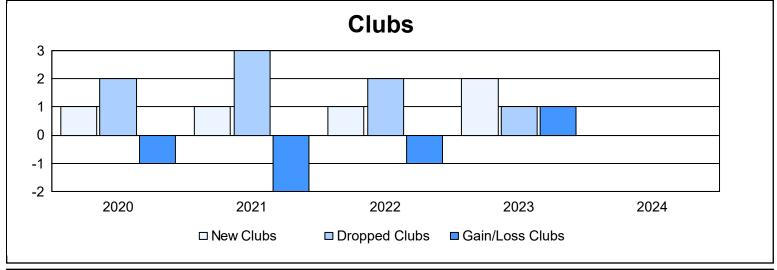
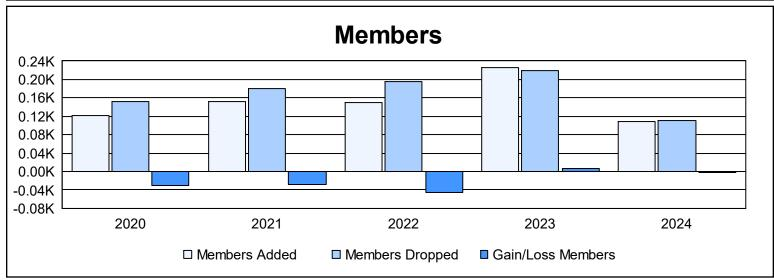
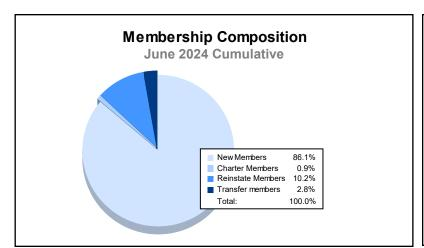
District D 2

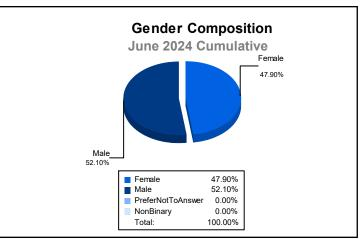
As of June 2024 Cumulative

Year	New Clubs	Dropped Clubs	Gain/ Loss Clubs	New Members	Charter Members	Reinstate Members	Transfer Members	Total Member Added	Total Members Dropped	Gain/ Loss Members
2019-2020	1	2	-1	81	39	1	1	122	152	-30
2020-2021	1	3	-2	85	61	6	0	152	180	-28
2021-2022	1	2	-1	93	48	6	3	150	195	-45
2022-2023	2	1	1	77	54	93	1	225	219	6
2023-2024	0	0	0	93	1	11	3	108	111	-3
Average	1	2	-1	86	41	23	2	151	171	-20









MBR0065 Page 2 of 2 10/10/2024 2:21:41PM