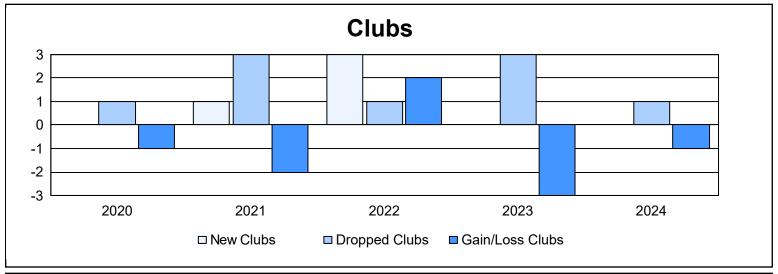
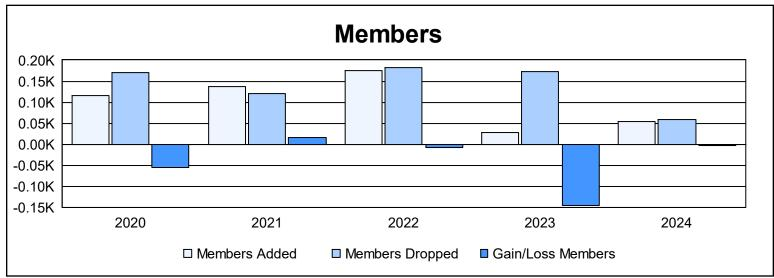
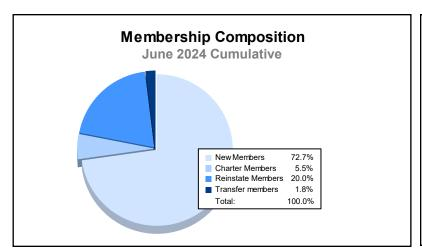
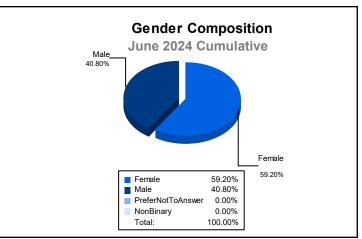
District D 5 As of June 2024 Cumulative

Year	New Clubs	Dropped Clubs	Gain/ Loss Clubs	New Members	Charter Members	Reinstate Members	Transfer Members	Total Member Added	Total Members Dropped	Gain/ Loss Members
2019-2020	0	1	-1	53	46	16	0	115	171	-56
2020-2021	1	3	-2	106	24	3	5	138	121	17
2021-2022	3	1	2	68	96	7	3	174	181	-7
2022-2023	0	3	-3	23	2	2	1	28	173	-145
2023-2024	0	1	-1	40	3	11	1	55	58	-3
Average	1	2	-1	58	34	8	2	102	141	-39









MBR0065 Page 2 of 2 10/10/2024 2:21:47PM