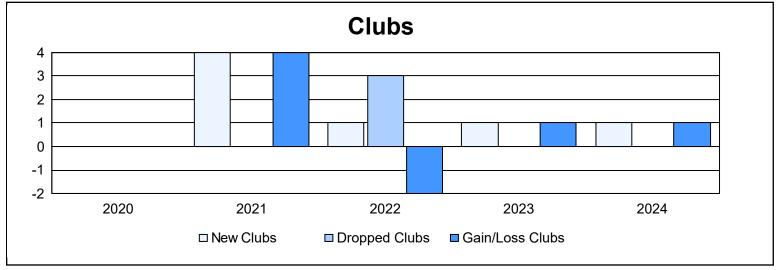
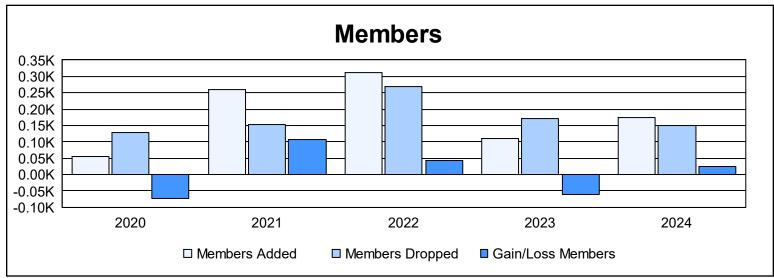
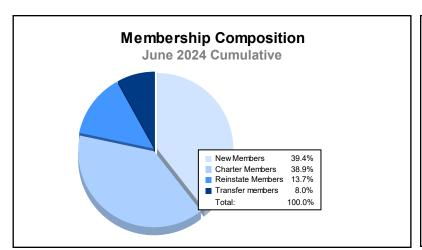
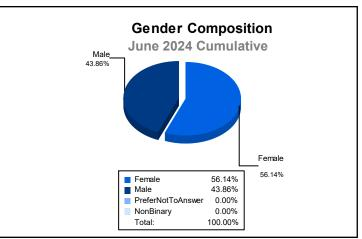
District F 1 As of June 2024 Cumulative

Year	Clubs	Dropped Clubs	Gain/ Loss Clubs	New Members	Charter Members	Reinstate Members	Transfer Members	Total Member Added	Total Members Dropped	Gain/ Loss Members
2019-2020	0	0	0	44	0	7	3	54	128	-74
2020-2021	4	0	4	140	110	8	1	259	153	106
2021-2022	1	3	-2	208	29	57	17	311	268	43
2022-2023	1	0	1	76	26	8	0	110	171	-61
2023-2024	1	0	1	69	68	24	14	175	150	25
Average	1	1	1	107	47	21	7	182	174	8









MBR0065 Page 2 of 2 10/10/2024 2:21:40PM