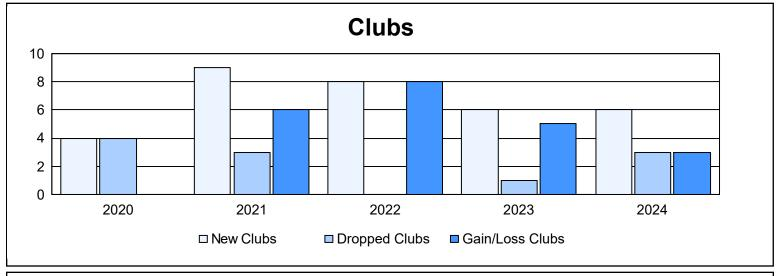
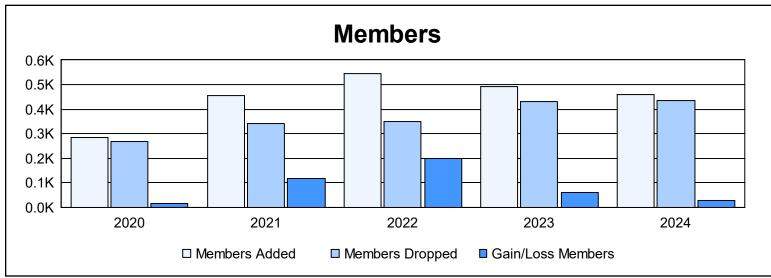
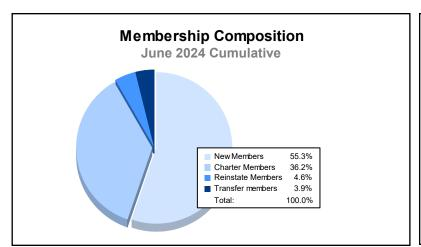
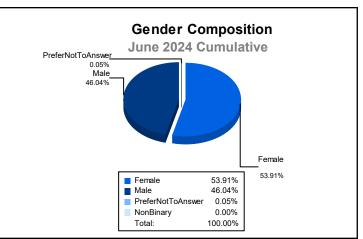
District H 3 As of June 2024 Cumulative

Year	New Clubs	Dropped Clubs	Gain/ Loss Clubs	New Members	Charter Members	Reinstate Members	Transfer Members	Total Member Added	Total Members Dropped	Gain/ Loss Members
2019-2020	4	4	0	152	92	25	14	283	269	14
2020-2021	9	3	6	182	240	28	6	456	340	116
2021-2022	8	0	8	281	238	14	13	546	349	197
2022-2023	6	1	5	256	188	35	11	490	431	59
2023-2024	6	3	3	255	167	21	18	461	433	28
Average	7	2	4	225	185	25	12	447	364	83









MBR0065 Page 2 of 2 10/10/2024 2:19:40PM