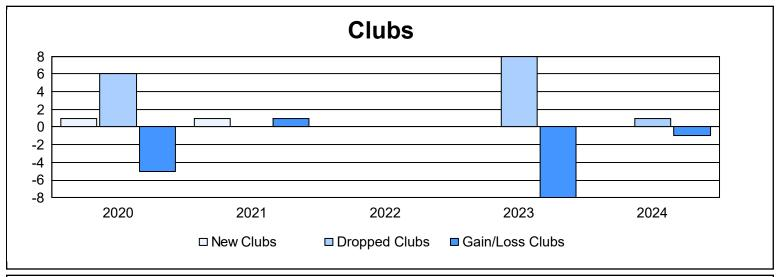
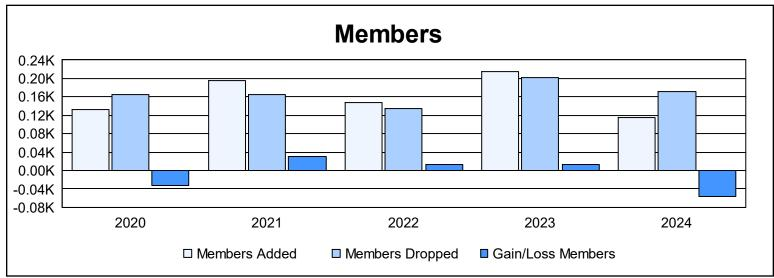
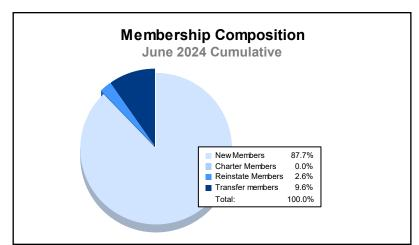
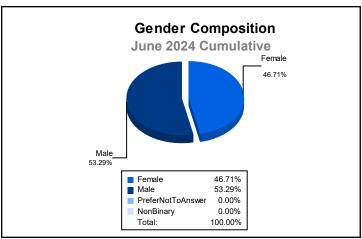
District LC 2 As of June 2024 Cumulative

Year	New Clubs	Dropped Clubs	Gain/ Loss Clubs	New Members	Charter Members	Reinstate Members	Transfer Members	Total Member Added	Total Members Dropped	Gain/ Loss Members
2019-2020	1	6	-5	95	25	9	3	132	165	-33
2020-2021	1	0	1	162	26	1	7	196	166	30
2021-2022	0	0	0	132	0	8	7	147	135	12
2022-2023	0	8	-8	183	4	6	22	215	201	14
2023-2024	0	1	-1	100	0	3	11	114	171	-57
Average	0	3	-3	134	11	5	10	161	168	-7









MBR0065 Page 2 of 2 10/10/2024 2:19:33PM