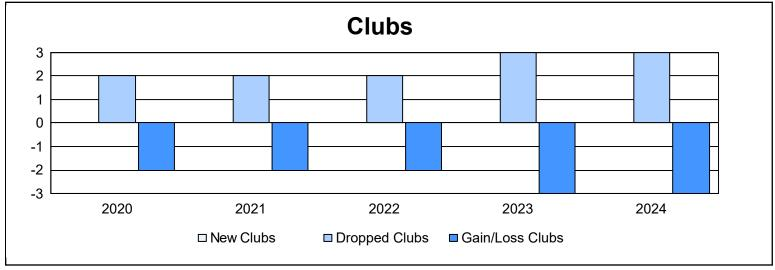
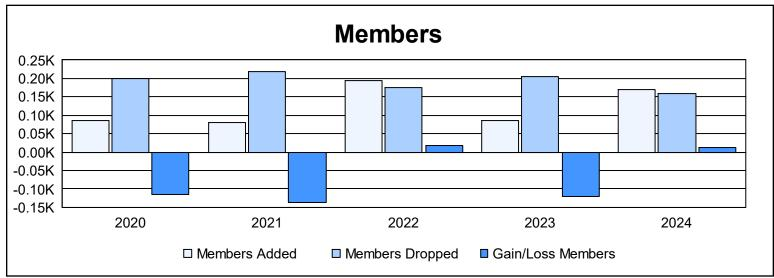
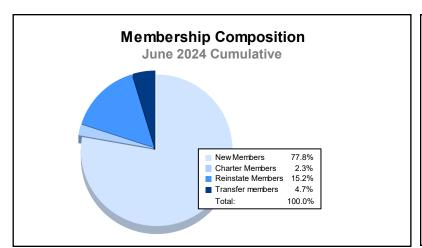
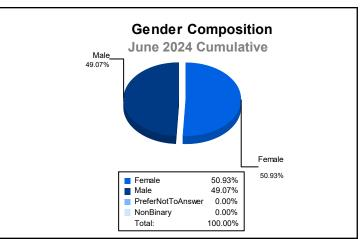
District LD 9 As of June 2024 Cumulative

Year	New Clubs	Dropped Clubs	Gain/ Loss Clubs	New Members	Charter Members	Reinstate Members	Transfer Members	Total Member Added	Total Members Dropped	Gain/ Loss Members
2019-2020	0	2	-2	80	0	6	0	86	200	-114
2020-2021	0	2	-2	71	0	6	4	81	218	-137
2021-2022	0	2	-2	145	7	42	1	195	176	19
2022-2023	0	3	-3	72	0	7	6	85	205	-120
2023-2024	0	3	-3	133	4	26	8	171	159	12
Average	0	2	-2	100	2	17	4	124	192	-68









MBR0065 Page 2 of 2 10/10/2024 2:19:55PM