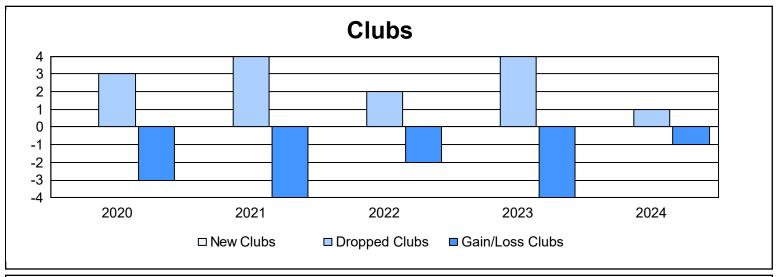
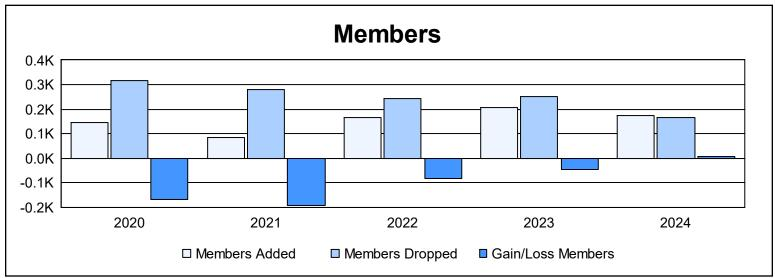
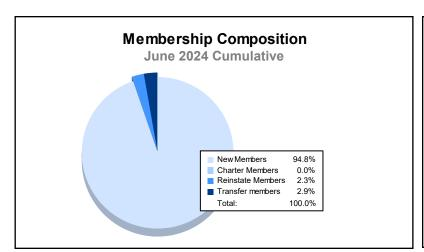
District 101 S

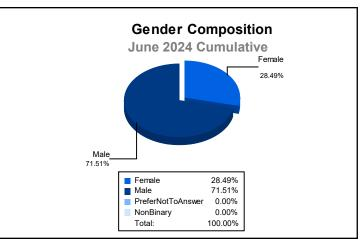
As of June 2024 Cumulative

Year	New Clubs	Dropped Clubs	Gain/ Loss Clubs	New Members	Charter Members	Reinstate Members	Transfer Members	Total Member Added	Total Members Dropped	Gain/ Loss Members
2019-2020	0	3	-3	126	2	4	14	146	315	-169
2020-2021	0	4	-4	69	0	5	11	85	279	-194
2021-2022	0	2	-2	152	0	5	7	164	245	-81
2022-2023	0	4	-4	177	0	2	27	206	253	-47
2023-2024	0	1	-1	164	0	4	5	173	166	7
Average	0	3	-3	138	0	4	13	155	252	-97









MBR0065 Page 2 of 2 11/12/2024 2:07:54PM