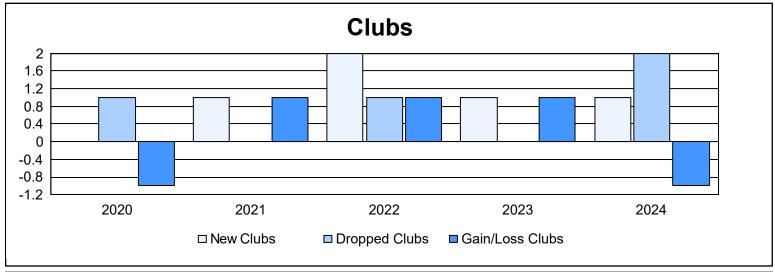
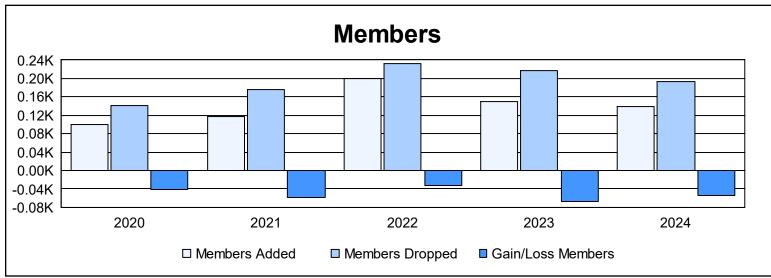
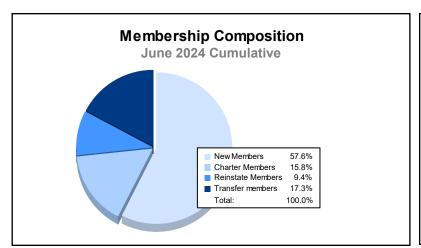
District 103 C

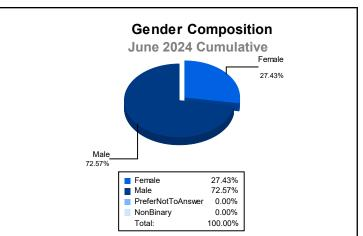
As of June 2024 Cumulative

Year	New Clubs	Dropped Clubs	Gain/ Loss Clubs	New Members	Charter Members	Reinstate Members	Transfer Members	Total Member Added	Total Members Dropped	Gain/ Loss Members
2019-2020	0	1	-1	86	0	1	12	99	141	-42
2020-2021	1	0	1	82	21	5	9	117	175	-58
2021-2022	2	1	1	113	62	5	19	199	232	-33
2022-2023	1	0	1	107	21	5	17	150	218	-68
2023-2024	1	2	-1	80	22	13	24	139	193	-54
Average	1	1	0	94	25	6	16	141	192	-51









MBR0065 Page 2 of 2 11/12/2024 2:07:44PM