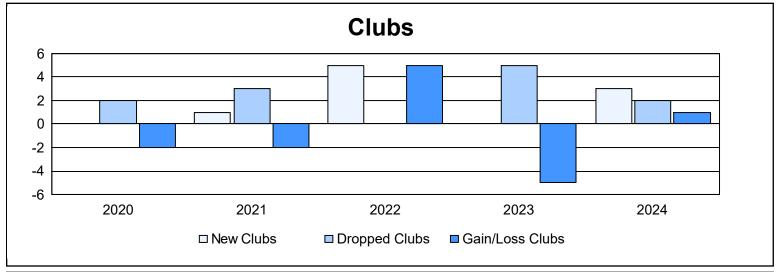
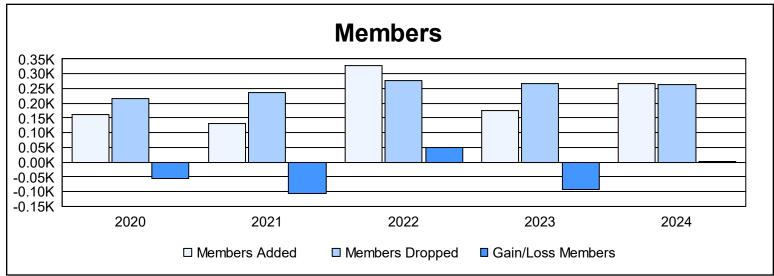
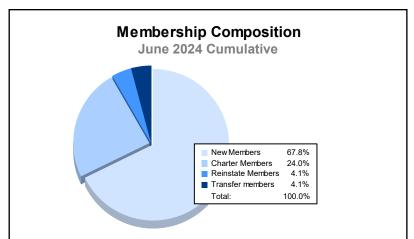
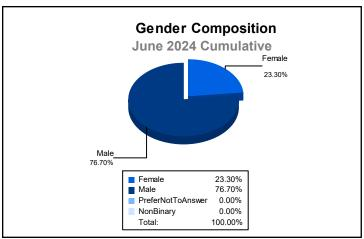
District 103 N As of June 2024 Cumulative

Year	New Clubs	Dropped Clubs	Gain/ Loss Clubs	New Members	Charter Members	Reinstate Members	Transfer Members	Total Member Added	Total Members Dropped	Gain/ Loss Members
2019-2020	0	2	-2	122	0	10	30	162	217	-55
2020-2021	1	3	-2	81	21	16	13	131	236	-105
2021-2022	5	0	5	164	115	11	37	327	276	51
2022-2023	0	5	-5	141	2	10	22	175	267	-92
2023-2024	3	2	1	181	64	11	11	267	264	3
Average	2	2	-1	138	40	12	23	212	252	-40









MBR0065 Page 2 of 2 11/12/2024 2:07:55PM