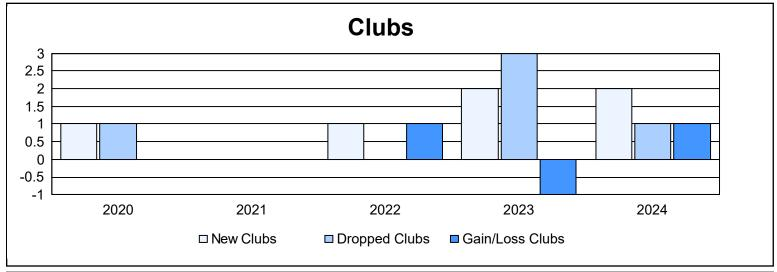
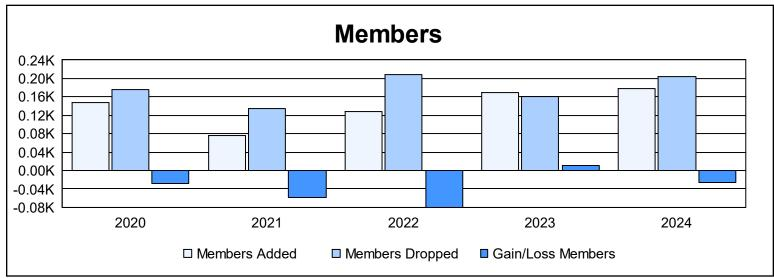
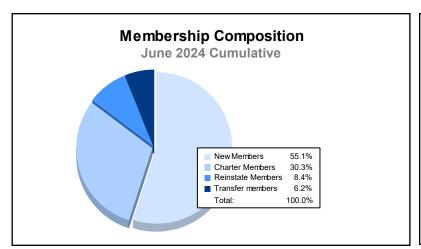
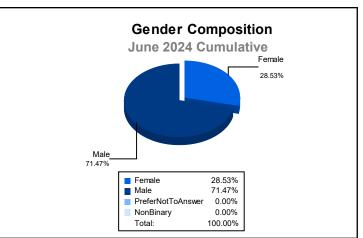
District 103NIE As of June 2024 Cumulative

Year	New Clubs	Dropped Clubs	Gain/ Loss Clubs	New Members	Charter Members	Reinstate Members	Transfer Members	Total Member Added	Total Members Dropped	Gain/ Loss Members
2019-2020	1	1	0	84	22	2	39	147	175	-28
2020-2021	0	0	0	67	0	6	3	76	134	-58
2021-2022	1	0	1	83	26	3	16	128	208	-80
2022-2023	2	3	-1	97	48	4	21	170	160	10
2023-2024	2	1	1	98	54	15	11	178	205	-27
Average	1	1	0	86	30	6	18	140	176	-37









MBR0065 Page 2 of 2 11/12/2024 2:07:50PM