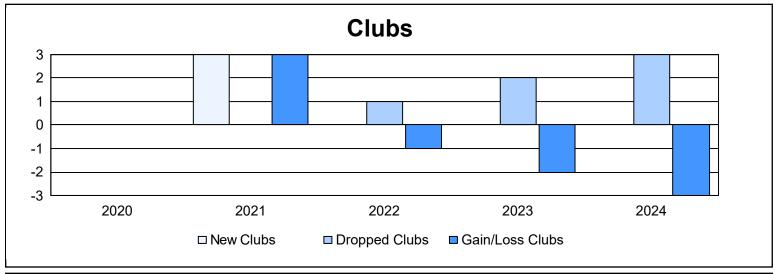
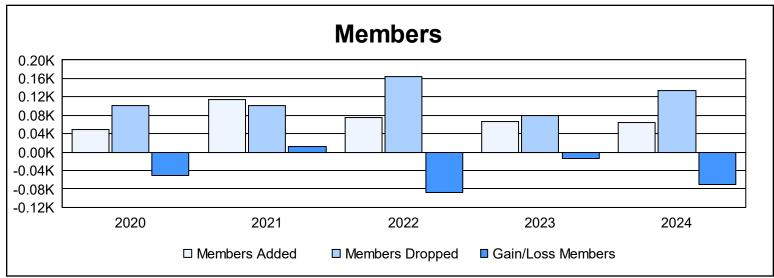
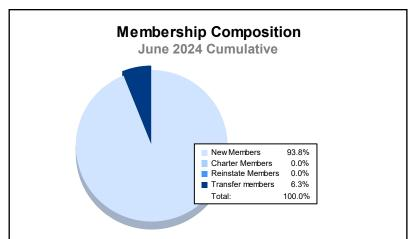
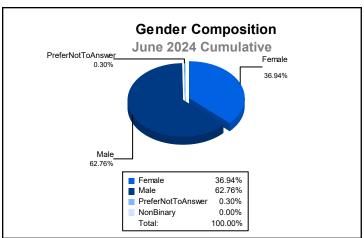
District 11 C2 As of June 2024 Cumulative

Year	New Clubs	Dropped Clubs	Gain/ Loss Clubs	New Members	Charter Members	Reinstate Members	Transfer Members	Total Member Added	Total Members Dropped	Gain/ Loss Members
2019-2020	0	0	0	47	0	1	2	50	101	-51
2020-2021	3	0	3	59	52	2	2	115	102	13
2021-2022	0	1	-1	71	0	0	5	76	164	-88
2022-2023	0	2	-2	56	0	5	5	66	79	-13
2023-2024	0	3	-3	60	0	0	4	64	134	-70
Average	1	1	-1	59	10	2	4	74	116	-42









MBR0065 Page 2 of 2 11/12/2024 2:09:52PM