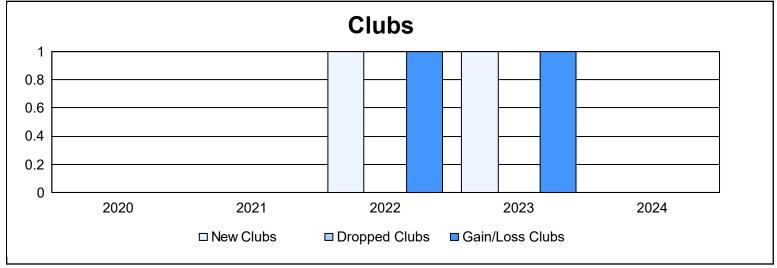
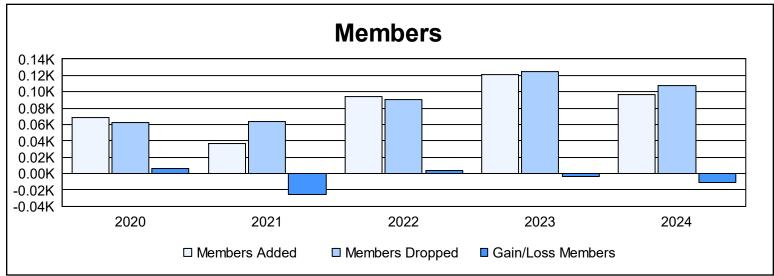
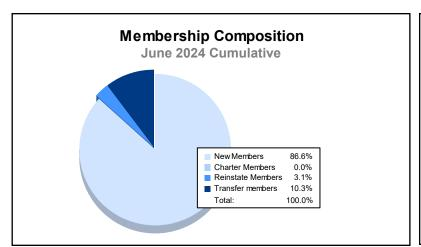
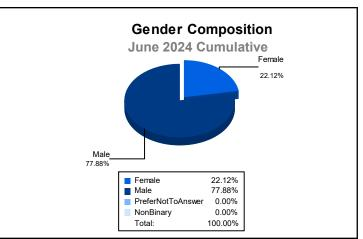
District 111NB As of June 2024 Cumulative

Year	New Clubs	Dropped Clubs	Gain/ Loss Clubs	New Members	Charter Members	Reinstate Members	Transfer Members	Total Member Added	Total Members Dropped	Gain/ Loss Members
2019-2020	0	0	0	62	0	0	6	68	62	6
2020-2021	0	0	0	32	0	2	3	37	63	-26
2021-2022	1	0	1	63	25	2	4	94	90	4
2022-2023	1	0	1	96	21	1	3	121	125	-4
2023-2024	0	0	0	84	0	3	10	97	108	-11
Average	0	0	0	67	9	2	5	83	90	-6









MBR0065 Page 2 of 2 11/12/2024 2:08:06PM