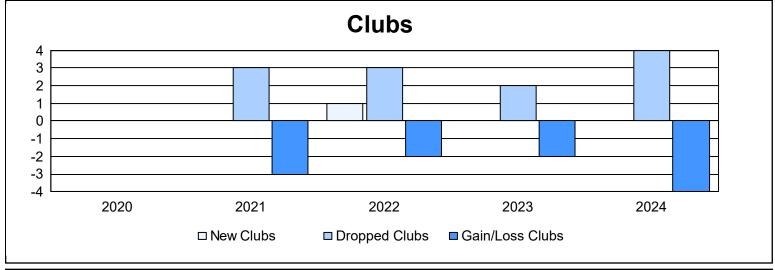
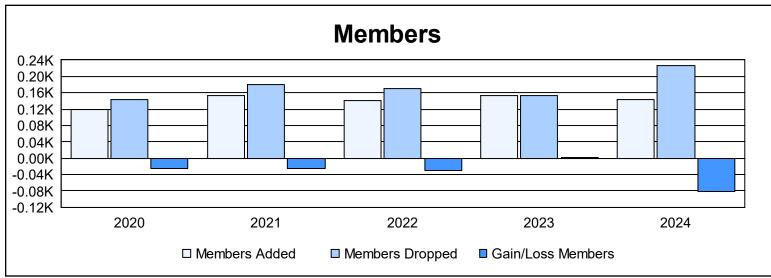
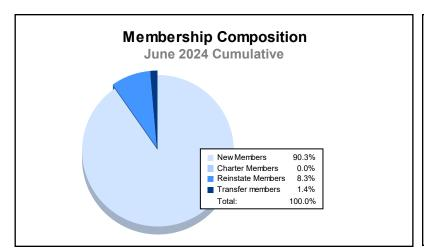
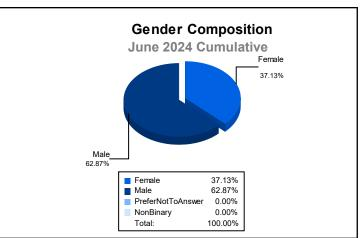
District 18 N As of June 2024 Cumulative

Year	New Clubs	Dropped Clubs	Gain/ Loss Clubs	New Members	Charter Members	Reinstate Members	Transfer Members	Total Member Added	Total Members Dropped	Gain/ Loss Members
2019-2020	0	0	0	99	0	7	13	119	144	-25
2020-2021	0	3	-3	137	0	12	4	153	179	-26
2021-2022	1	3	-2	105	29	3	3	140	171	-31
2022-2023	0	2	-2	137	0	14	3	154	153	1
2023-2024	0	4	-4	130	0	12	2	144	226	-82
Average	0	2	-2	122	6	10	5	142	175	-33









MBR0065 Page 2 of 2 11/12/2024 2:10:08PM