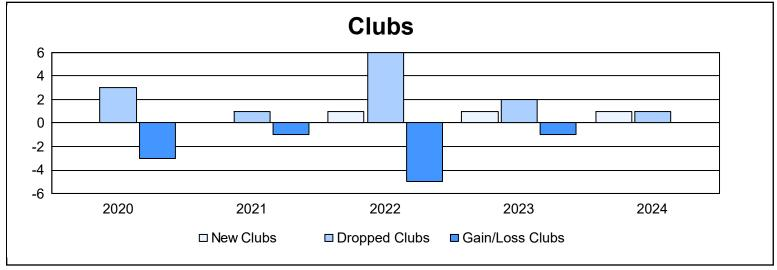
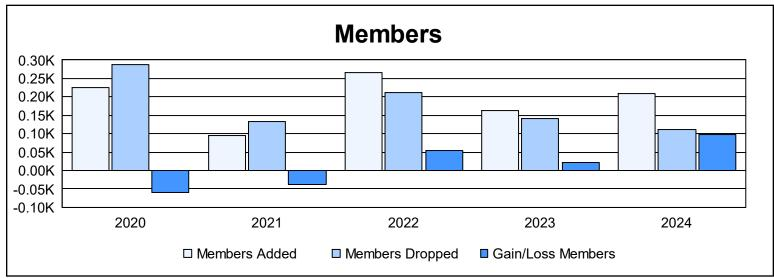
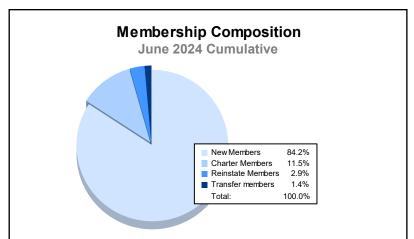
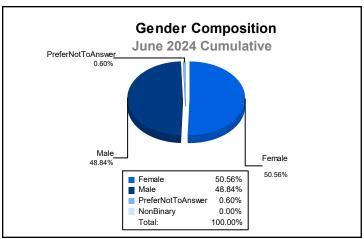
District 20 R2 As of June 2024 Cumulative

Year	New Clubs	Dropped Clubs	Gain/ Loss Clubs	New Members	Charter Members	Reinstate Members	Transfer Members	Total Member Added	Total Members Dropped	Gain/ Loss Members
2019-2020	0	3	-3	207	3	13	3	226	287	-61
2020-2021	0	1	-1	80	0	7	7	94	132	-38
2021-2022	1	6	-5	230	22	11	3	266	212	54
2022-2023	1	2	-1	132	20	9	3	164	142	22
2023-2024	1	1	0	176	24	6	3	209	112	97
Average	1	3	-2	165	14	9	4	192	177	15









MBR0065 Page 2 of 2 11/12/2024 2:10:04PM