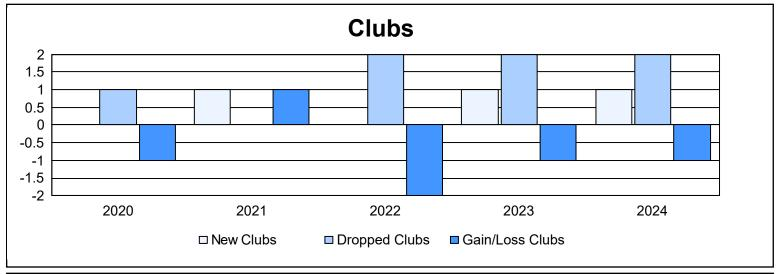
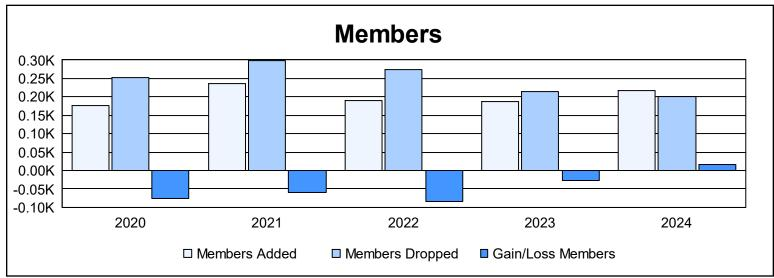
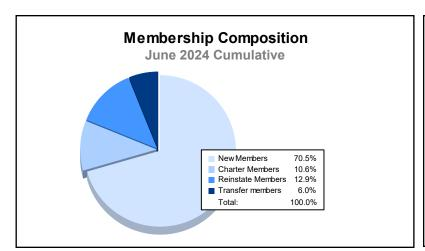
District 21 S

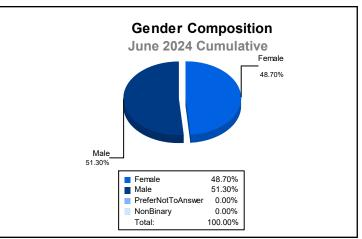
As of June 2024 Cumulative

Year	New Clubs	Dropped Clubs	Gain/ Loss Clubs	New Members	Charter Members	Reinstate Members	Transfer Members	Total Member Added	Total Members Dropped	Gain/ Loss Members
2019-2020	0	1	-1	134	6	20	17	177	253	-76
2020-2021	1	0	1	143	52	32	10	237	298	-61
2021-2022	0	2	-2	138	5	28	18	189	273	-84
2022-2023	1	2	-1	138	25	14	11	188	214	-26
2023-2024	1	2	-1	153	23	28	13	217	200	17
Average	1	1	-1	141	22	24	14	202	248	-46









MBR0065 Page 2 of 2 11/12/2024 2:09:59PM