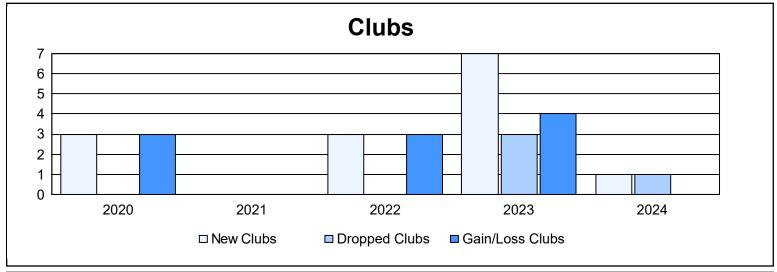
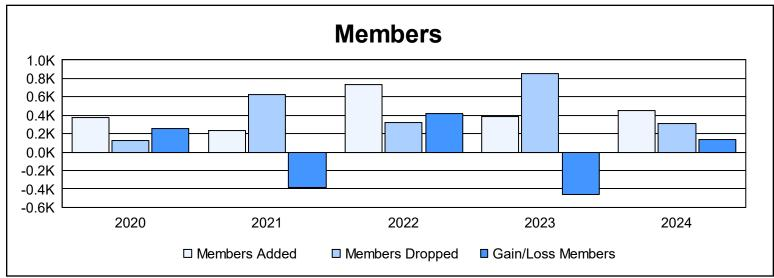
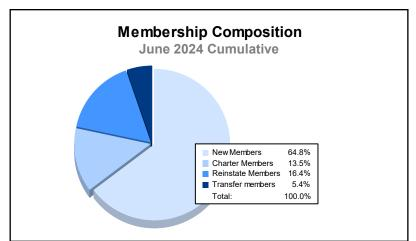
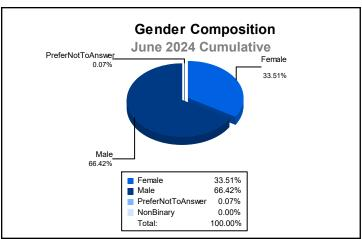
District 300D 2 As of June 2024 Cumulative

Year	New Clubs	Dropped Clubs	Gain/ Loss Clubs	New Members	Charter Members	Reinstate Members	Transfer Members	Total Member Added	Total Members Dropped	Gain/ Loss Members
2019-2020	3	0	3	235	99	28	12	374	123	251
2020-2021	0	0	0	182	27	19	5	233	623	-390
2021-2022	3	0	3	525	99	106	4	734	316	418
2022-2023	7	3	4	81	196	84	30	391	852	-461
2023-2024	1	1	0	289	60	73	24	446	308	138
Average	3	1	2	262	96	62	15	436	444	-9









MBR0065 Page 2 of 2 11/12/2024 2:08:08PM