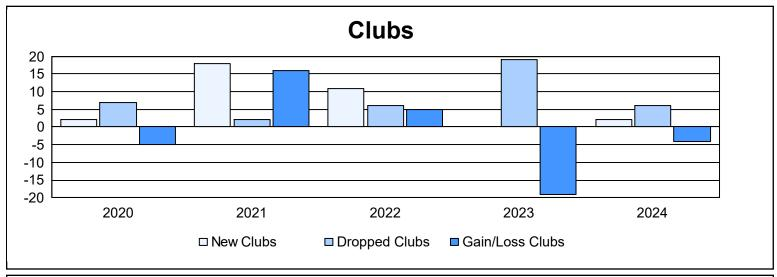
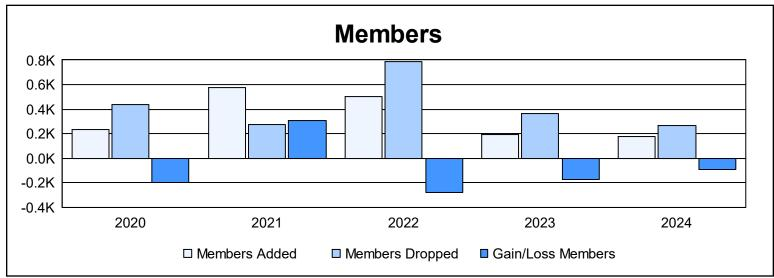
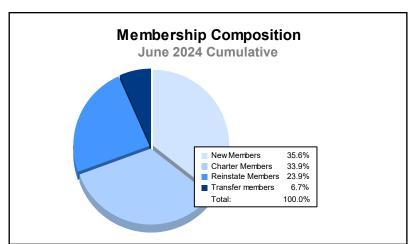
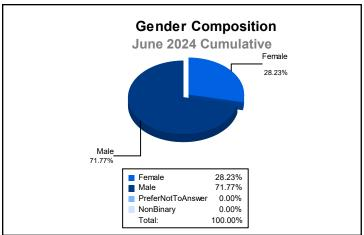
District 305 S As of June 2024 Cumulative

Year	New Clubs	Dropped Clubs	Gain/ Loss Clubs	New Members	Charter Members	Reinstate Members	Transfer Members	Total Member Added	Total Members Dropped	Gain/ Loss Members
2019-2020	2	7	-5	106	75	41	14	236	436	-200
2020-2021	18	2	16	171	379	13	15	578	272	306
2021-2022	11	6	5	155	286	8	54	503	785	-282
2022-2023	0	19	-19	129	18	31	15	193	368	-175
2023-2024	2	6	-4	64	61	43	12	180	270	-90
Average	7	8	-1	125	164	27	22	338	426	-88









MBR0065 Page 2 of 2 11/12/2024 2:09:39PM