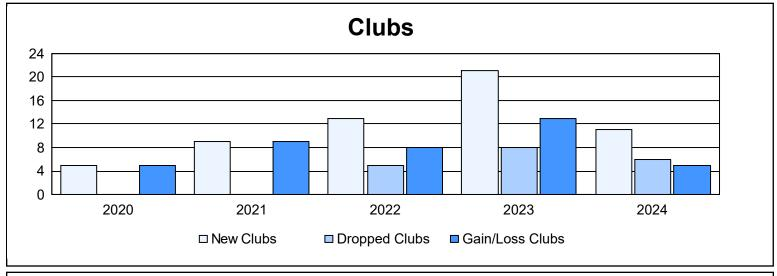
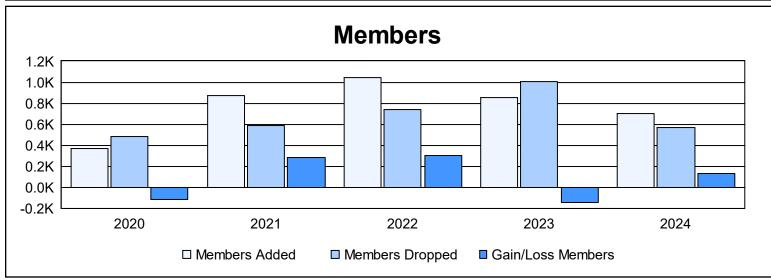
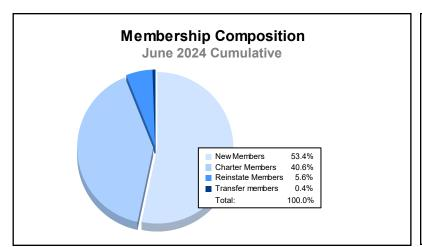
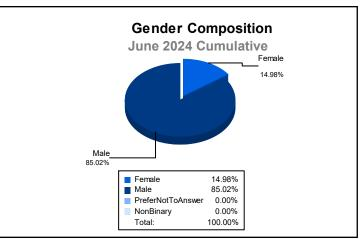
District 324 H As of June 2024 Cumulative

Year	New Clubs	Dropped Clubs	Gain/ Loss Clubs	New Members	Charter Members	Reinstate Members	Transfer Members	Total Member Added	Total Members Dropped	Gain/ Loss Members
2019-2020	5	0	5	195	135	20	16	366	481	-115
2020-2021	9	0	9	528	288	52	6	874	588	286
2021-2022	13	5	8	568	414	54	11	1,047	743	304
2022-2023	21	8	13	277	514	54	10	855	1,004	-149
2023-2024	11	6	5	375	285	39	3	702	568	134
Average	12	4	8	389	327	44	9	769	677	92









MBR0065 Page 2 of 2 11/12/2024 2:08:40PM