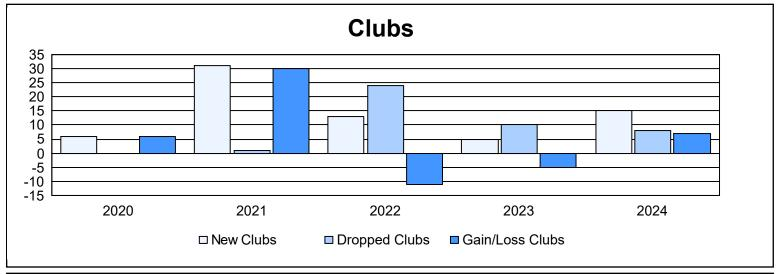
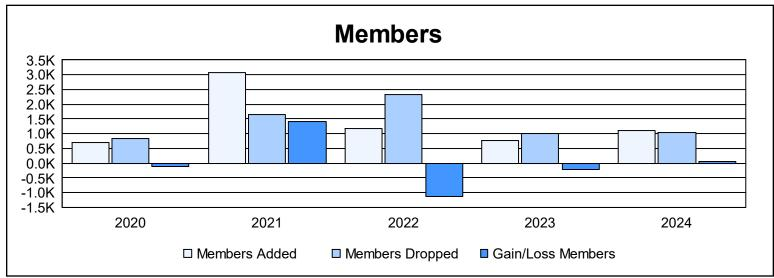
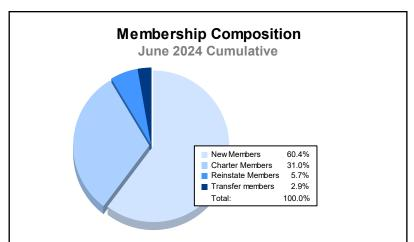
District 324 J

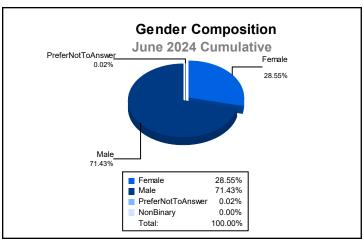
As of June 2024 Cumulative

| Year | New Clubs | Dropped Clubs | Gain/ Loss Clubs | New Members | Charter Members | Reinstate Members | Transfer Members | Total Member Added | Total Members Dropped | Gain/ Loss Members |
|-----------|--------------|------------------|------------------------|----------------|--------------------|----------------------|---------------------|--------------------------|-----------------------------|--------------------------|
| 2019-2020 | 6 | 0 | 6 | 486 | 164 | 44 | 14 | 708 | 827 | -119 |
| 2020-2021 | 31 | 1 | 30 | 1,996 | 816 | 224 | 43 | 3,079 | 1,662 | 1,417 |
| 2021-2022 | 13 | 24 | -11 | 687 | 397 | 96 | 5 | 1,185 | 2,327 | -1,142 |
| 2022-2023 | 5 | 10 | -5 | 538 | 163 | 47 | 32 | 780 | 990 | -210 |
| 2023-2024 | 15 | 8 | 7 | 665 | 341 | 63 | 32 | 1,101 | 1,047 | 54 |
| Average | 14 | 9 | 5 | 874 | 376 | 95 | 25 | 1,371 | 1,371 | 0 |









MBR0065 Page 2 of 2 11/12/2024 2:08:48PM