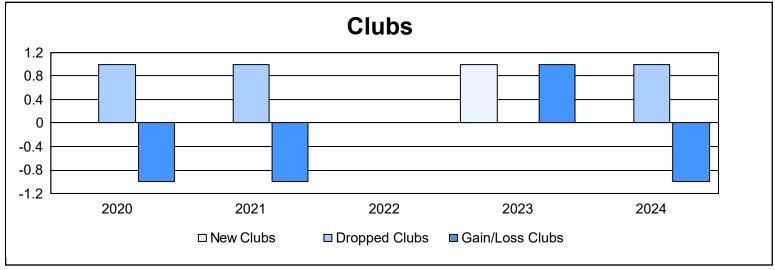
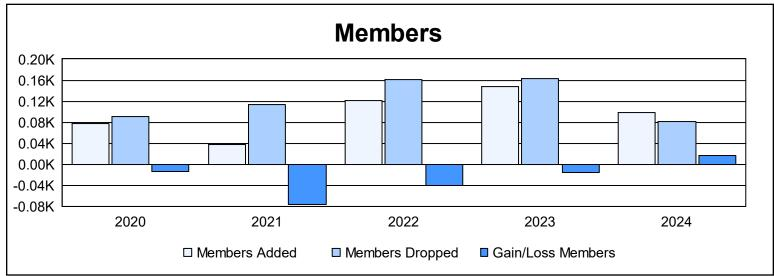
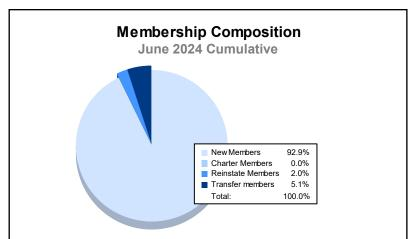
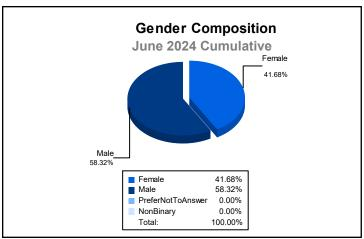
District 33 N As of June 2024 Cumulative

Year	New Clubs	Dropped Clubs	Gain/ Loss Clubs	New Members	Charter Members	Reinstate Members	Transfer Members	Total Member Added	Total Members Dropped	Gain/ Loss Members
2019-2020	0	1	-1	62	1	3	11	77	90	-13
2020-2021	0	1	-1	31	0	3	3	37	113	-76
2021-2022	0	0	0	77	1	38	5	121	161	-40
2022-2023	1	0	1	101	34	3	9	147	163	-16
2023-2024	0	1	-1	91	0	2	5	98	81	17
Average	0	1	0	72	7	10	7	96	122	-26









MBR0065 Page 2 of 2 11/12/2024 2:09:43PM