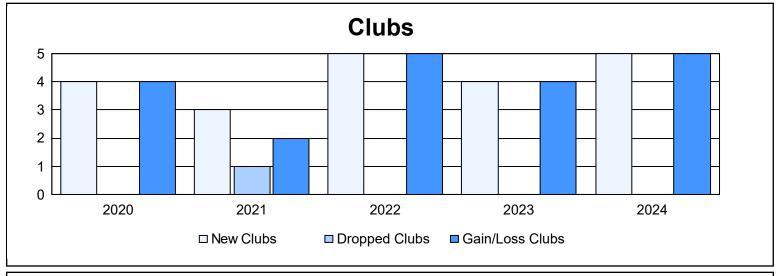
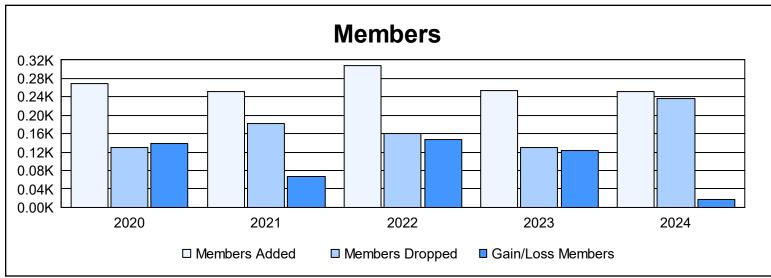
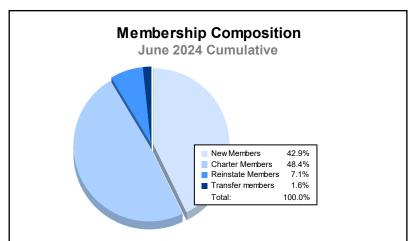
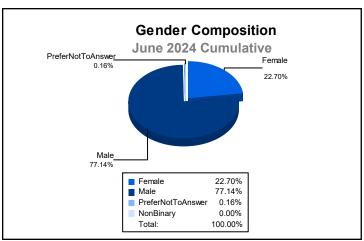
District 403 A3 As of June 2024 Cumulative

Year	New Clubs	Dropped Clubs	Gain/ Loss Clubs	New Members	Charter Members	Reinstate Members	Transfer Members	Total Member Added	Total Members Dropped	Gain/ Loss Members
2019-2020	4	0	4	113	119	29	7	268	129	139
2020-2021	3	1	2	166	82	3	0	251	183	68
2021-2022	5	0	5	169	132	6	0	307	160	147
2022-2023	4	0	4	147	104	3	0	254	130	124
2023-2024	5	0	5	108	122	18	4	252	236	16
Average	4	0	4	141	112	12	2	266	168	99









MBR0065 Page 2 of 2 11/12/2024 2:09:09PM