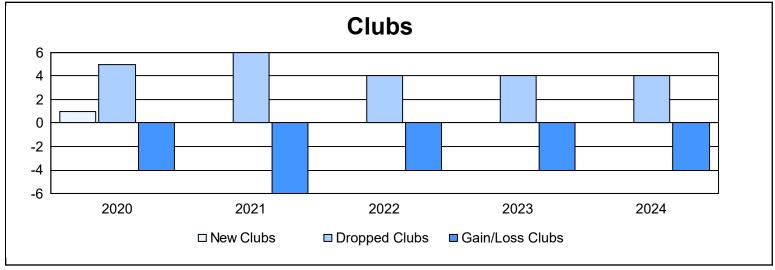
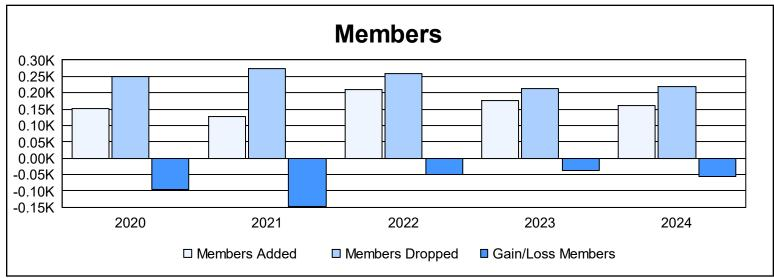
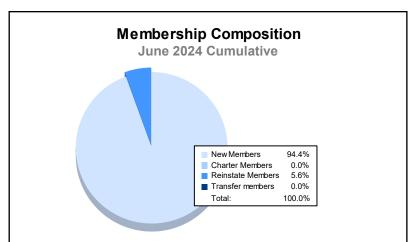
District 43 Y

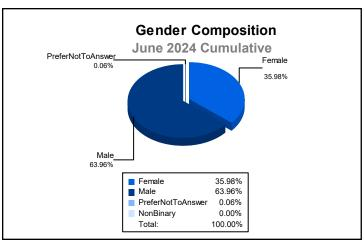
As of June 2024 Cumulative

Year	Clubs	Dropped Clubs	Gain/ Loss Clubs	New Members	Charter Members	Reinstate Members	Transfer Members	Total Member Added	Total Members Dropped	Gain/ Loss Members
2019-2020	1	5	-4	107	22	10	14	153	249	-96
2020-2021	0	6	-6	112	2	8	6	128	275	-147
2021-2022	0	4	-4	178	1	16	14	209	259	-50
2022-2023	0	4	-4	152	0	14	9	175	212	-37
2023-2024	0	4	-4	153	0	9	0	162	218	-56
Average	0	5	-4	140	5	11	9	165	243	-77









MBR0065 Page 2 of 2 11/12/2024 2:09:23PM