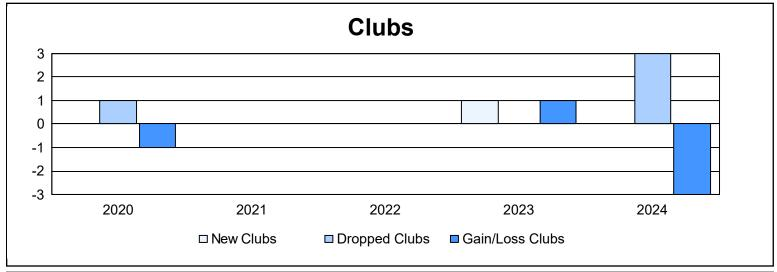
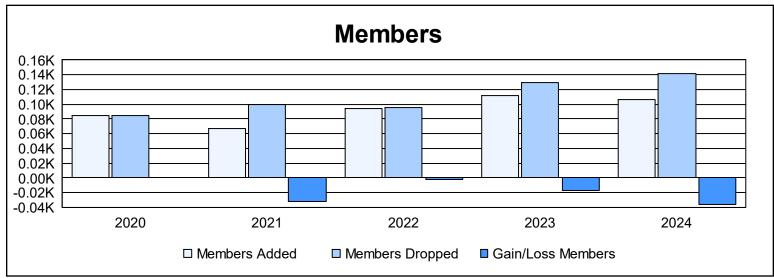
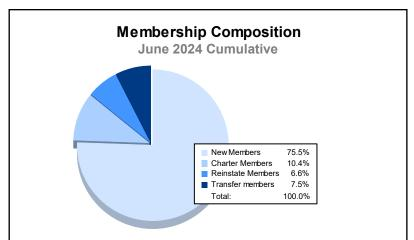
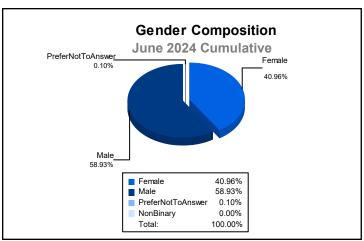
District 45 As of June 2024 Cumulative

Year	New Clubs	Dropped Clubs	Gain/ Loss Clubs	New Members	Charter Members	Reinstate Members	Transfer Members	Total Member Added	Total Members Dropped	Gain/ Loss Members
2019-2020	0	1	-1	67	3	14	1	85	85	0
2020-2021	0	0	0	55	0	9	3	67	99	-32
2021-2022	0	0	0	88	0	3	3	94	96	-2
2022-2023	1	0	1	71	24	13	4	112	129	-17
2023-2024	0	3	-3	80	11	7	8	106	142	-36
Average	0	1	-1	72	8	9	4	93	110	-17









MBR0065 Page 2 of 2 11/12/2024 2:08:29PM