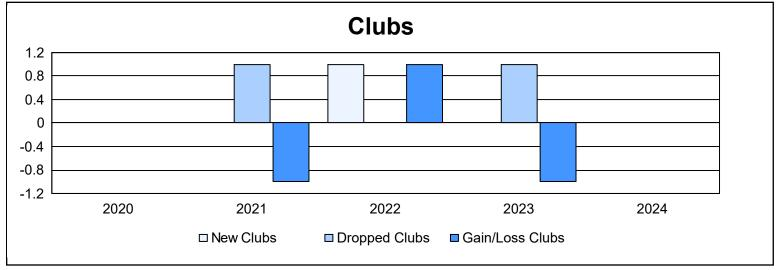
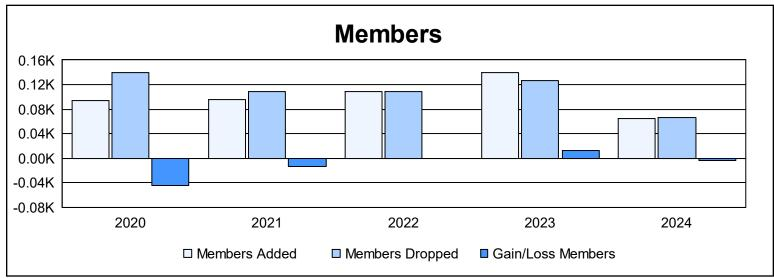
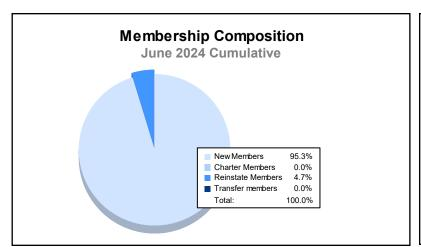
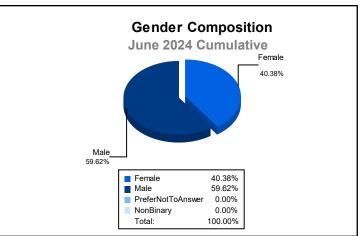
District 49 B As of June 2024 Cumulative

Year	New Clubs	Dropped Clubs	Gain/ Loss Clubs	New Members	Charter Members	Reinstate Members	Transfer Members	Total Member Added	Total Members Dropped	Gain/ Loss Members
2019-2020	0	0	0	85	0	5	4	94	139	-45
2020-2021	0	1	-1	91	0	5	0	96	109	-13
2021-2022	1	0	1	73	16	17	2	108	108	0
2022-2023	0	1	-1	134	0	3	2	139	127	12
2023-2024	0	0	0	61	0	3	0	64	67	-3
Average	0	0	0	89	3	7	2	100	110	-10









MBR0065 Page 2 of 2 11/12/2024 2:08:52PM